Soil Health for Nebraska Wealth

The Nebraska Healthy Soils Task Force Report

FINDINGS, RECOMMENDATIONS AND ACTION PLAN

For Governor Pete Ricketts and the Agriculture Committee of the Nebraska Legislature

In compliance with the requirements of Legislative Bill 243, introduced by Gragert, 40; Brandt, 32; Dorn, 30; McCollister, 20; Pansing Brooks, 28; Walz, 15, and approved by the Governor April 17, 2019. One Hundred Sixth Legislature, First Session

Passed on Final Reading with Emergency Clause 43 Aye; 0 Nay; 6 Not Voting

December 2020

Healthy Soils Task Force



Academic Position (alphabetically) Dr. Ronald Bolze, Jr. Chadron, Dawes



Academic Dr. Charles Shapiro Omaha, Douglas



Agribusiness; Chair **Keith Berns** Bladen, Webster



Agribusiness Raymond Ward Kearney, Buffalo



Name

City, County

Agriculture Committee Senator Julie Slama Peru, Nemaha



Environmental Dr. Hannah Birge Omaha, Douglas



Environmental Nathan Pflueger Osceola, Polk



Nat. Resources Committee Senator Tim Gragert Creighton, Knox



Nebr. Dept. of Agriculture Steve Wellman Syracuse, Otoe



Natural Resource District Dr. Mike McDonald Palmyra, Otoe



Natural Resource District Jeffrev Steffen Crofton, Cedar



Production Agriculture Jerry Allemann Wayne, Wayne



Production Agriculture Richard Bartek Ithaca, Saunders



Production Agriculture Robert Bettger Fairmont, Fillmore



Production Agriculture Lisa Lunz Wakefield, Dixon



Production Agriculture Steven Tucker Venango, Perkins



Production Agriculture Gregory Whitmore Shelby, Polk

With special thanks to Alex Brechbill, Heidi Borg, Jared Koelzer, Alan Moeller, Aaron Hird, Bijesh Maharjan, and thirty groups and organizations for their participation in the "input-listening sessions" (refer to Appendix B).

The Task Force is grateful to the University of Nebraska Institute of Agriculture and Natural Resources, the USDA Natural Resource Conservation Service, and the Nebraska Natural Resources Districts for their expertise and guidance.

By a vote of 11-2, the Task Force voted to approve this report with Bolze, Shapiro, Berns, Birge, Pflueger McDonald, Steffen, Allemann, Bettger, Tucker, and Whitmore voting "YES" and Wellman and Lunz voting "NO". Absent were Bartek and Ward. Senators Gragert and Slama are non-voting members.

TABLE OF CONTENTS

Executive Overview
Introduction
What Is Soil Health?
Why Is Soil Health Important?10
The Principles of Soil Health
Livestock Impact on Soil Health
The Soil Health Movement
Barriers and Constraints
The Initiative - Soil Health for Nebraska Wealth
Goal 1: Establish the Nebraska State Soil Health Hub with Regional Proving Grounds25
Goal 2: Form a Nebraska Producer Learning Community
Goal 3: Develop the Next Generation of Soil Health Practitioners
Goal 4: Recruit \$50,000,000 in Additional Soil Health Funding and Incentives
Goal 5: Establish Nebraska Soil Health Measurements and Benchmarks
Outcomes and Evaluation
Implementation Plan
Appendix A: Existing Soil Health Work in Nebraska
Appendix B: Input Session Participants
Appendix C: Cover Crop Economics - Opportunities to Improve Your Bottom Line39
Appendix D: Survey and Poll of NE Producers at State Soil Health Workshops, Spring 2020 41
Appendix E: Corporate Pledge List Towards Carbon Offsets
Appendix F: Provisions of the Federal Agriculture Improvement Act of 2018
Endnotes



This report may be downloaded in its entirety at: https://nda.nebraska.gov/healthysoils/index.html

Executive Overview

This Soil Health Task Force Report is about the future hope we have for Nebraska while leveraging and maintaining its strengths. It is about dreaming bigger together than each of us can dream alone. It is about encouraging communication, cooperation, and learning in a world that wants to isolate us. It is about bringing experts and persons from all walks of life together around the table to discuss our land, water, and environment. Together, we can envision and grow Soil Health for Nebraska Wealth!

Legislation

LB 243 passed by the 106th Legislature recognized the need to achieve more rapid and widespread adoption of soil health practices, and the private and public benefits that follow. It created a 17-member Healthy Soils Task Force (HSTF) to develop a Nebraska Healthy Soils Initiative. The Task Force work began in June 2019 and continued through December 2020.

Process

The HSTF reviewed soil health work being done in Nebraska and other states. A common theme was the need for a mechanism to bring about formalized collaboration, coordination, and communication to soil health work. The HSTF subdivided into four subcommittees, taking a detailed look at Education, Economics, Ecosystem Services, and the Initiative. A series of 25 input sessions were held with 31 stakeholder groups across Nebraska in October and November 2020 and the resulting feedback has been analyzed and incorporated into this final report.

Definitions, Fundamentals, and Principles

In order to frame the issues and address the HSTF's charge, it was necessary to define and develop the following sections which are abbreviated here:

Definition of Soil Health

Soil health is the capacity of the soil to function as a dynamic living ecosystem that nourishes plants, sustains animals and people, and improves the environment. A soil becomes healthier when organic matter levels are increasing (carbon sequestration), water infiltration rates are improving (reducing erosion, runoff, and flooding), and the soil's biological life is diverse and abundant.

Fundamentals of Soil Health

Soil health is an important component of food production and security, weather resiliency, improved water quality, reduced erosion, human health, farm economics, wildlife, and quality of life for producers. The importance of soil health is summed up by Dr. Rattan Lal of The Ohio State University: "Soil health determines the productive capacity of any agricultural practice... By improving soil health, we can produce more from less: less land, less water, less fertilizer, less pesticides, less environmental damage, less emission of greenhouse gases."

Barriers and Constraints

We recognize that the transition to these practices has challenges. We discuss them at the beginning of the main report.

The Soil Health Movement

The movement is worldwide and those associated with the soil health movement are finding that healthier soil leads to improved yield stability, greater net financial returns over time, and ecosystem benefits. In applying the soil health principles to Nebraska, it is important to develop appropriate practices that best fit the state's diversity of conditions.

The Soil Health for Nebraska Wealth Initiative:

The HSTF proposes a visible, coordinated, highly publicized statewide campaign throughout Nebraska promoting the theme, **"Soil Health for Nebraska Wealth"**. This name highlights the value of soil and water resources to all Nebraskans and the connection between soil health and the economic future of its farmers and ranchers. This Soil Health Initiative is intended to increase producer profitability while improving the soil and protecting the environment through voluntary non-mandated means. We propose five goals that will focus on implementing the Soil Wealth theme, with increased soil health and benefits to water quality/quantity, conservation, and erosion reduction. We offer this plan as a road map to a **"win-win-win"** opportunity for producers, landowners, the general public, and the environment.

4 Executive Overview



Soil Health for Nebraska Wealth Initiative Goals

1. Establish the Nebraska State Soil Health Hub with Regional Proving Grounds

The Soil Health Hub facilitates coordination, collaboration, and communication among existing soil health efforts in partnership with producers and non-operating landowners. The Soil Health Hub will be a mechanism to bring all soil health stakeholders together, build upon and enhance existing efforts, and create a strategic vision for shared implementation. Initially, the Soil Health Hub will bring UNL, NRCS, NRDs, NDA, and other agencies, organizations, producers, and landowners together into a formal partnership, developing a common blueprint to address the Initiative's soil health goals and timelines. Six Regional Proving Grounds across the state are proposed to facilitate more localized soil health education, demonstration, and research.

The Soil Health Hub would be governed by a Board of Directors that includes representation from the principal soil health partners as well as strong producer representation. An Advisory Committee made up of additional representatives from the soil health community would be formed to offer additional input and guidance. Full-time staff would be required to carry out the directives of the Board of Directors.

2. Form a Nebraska Producer Learning Community

The Learning Community will complement the Soil Health Hub by being an organized community of progressive soil health producers. Peer-to-peer relationships will aid in improving and advancing farm economics, resource stewardship, and the management of environmental issues on working farms and ranches. The Learning Community would participate in the Soil Health Hub and provide input into the needs and challenges of producers and non-operating landowners.

3. Develop the Next Generation of Soil Health Practitioners

It is imperative to build the systems and the frameworks to encourage, recruit, and train young people who are interested in careers in soil health. We need to facilitate the development of the next generation of farmers, ranchers, technicians, conservationists, educators, entrepreneurs, agronomists, agribusiness workers, and leaders to ensure a productive and sustainable future for Nebraska.

4. Recruit \$50,000,000 in Additional Soil Health Funding and Incentives Over the Next 10 Years

Corporate, public, and private groups are committed to helping implement soil health practices. Our objective is to recruit these funds to be used by producers to learn and implement soil health practices. The Nebraska Soil Health Hub will act as an economic development engine to recruit funding sources to promote soil health adoption in the state. Grants, industry partnerships, carbon and environmental incentive programs, and other funding sources will be sought. The Soil Health Hub can also assist and support other entities across the state in submitting soil health grant and program applications.

5. Establish Nebraska Soil Health Measurements and Benchmarks

Appropriate criteria or metrics need to be established that reflect the soil health status of a field. There is a current lack of metrics used by all to measure and manage soils to improve soil health. The HSTF is recommending the formation of a Soil Health Measurements and Benchmarks committee that will be tasked with establishing a standard set of soil health measurements for Nebraska, determining the current benchmark levels of soil health in our state, and develop a suite of tools that bring together the best and most practical key performance indicators of soil to measure the effectiveness of the management system being used.

Outcomes and Evaluation

If the preceding five goals are accomplished, the HSTF believes that Nebraska will be the national leader in soil health awareness and adoption and we will become a model for other states to follow. It is beyond the scope of the HSTF to establish specific metric goals since one of our recommendations is to establish the appropriate benchmarks and indicators. Our long term goals are to decrease the 'soil health gap' in soils that have a significant separation between the achievable soil condition and the present condition. All Nebraska soil resources will be managed and maintained to be at the highest level, for their resource, as reasonably possible. An indirect result will be reduced leaking of contaminants to the groundwater and improved surface water quality.

Soil Health for Nebraska Wealth Implementation Plan

The Soil Health Task Force will disband at the end of 2020. People who are passionate, dedicated, and invested in achieving healthy soils for a wealthy Nebraska will be needed to drive this Initiative forward to fruition. Former Task Force members are encouraged to lead, participate, and share from their 18 months of work.

The following are recommended next steps:

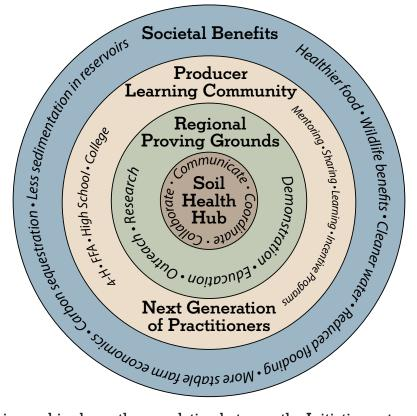
Goal #1"Establishing the Nebraska State Soil Health Hub with Regional Proving Grounds" is the most critical step in accomplishing the Initiative. A Soil Health Hub Formation Summit meeting for all interested parties should be scheduled, advertised, and held to form a team to begin the process of creating a Hub.

Goal #2 "Producer Learning Community" working groups focused on precision agriculture, economics, and natural resource conservation should be launched by UNL, NRCS, NRDs, and other interested and qualified parties.

Goal #3 "Developing the Next Generation of Soil Health Practitioners" can be launched by a group led by UNL and other educational representatives along with individuals who have a passion for education and development.

Goal# 4 "Additional Soil Health Funding" will need to be driven by the Soil Health Hub. This goal will likely not be worked on until the Hub is formed and active.

Goal #5 "Establish Nebraska Soil Health Measurements and Benchmarks" should be initiated by a technical committee composed of representatives from NRCS, UNL, and the NRDs with other interested and qualified parties invited to participate in the process.



This graphic shows the correlation between the Initiative outcomes and the positive benefits for the entire state of Nebraska.

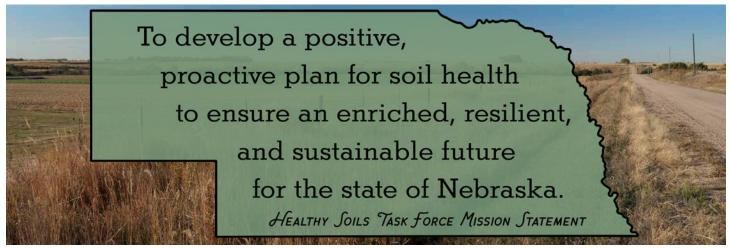
INTRODUCTION

This Task Force Report is about the future hope we have for Nebraska while leveraging and maintaining its strengths. It is about dreaming bigger together than each of us can dream alone. It is about encouraging communication, cooperation, and learning in a world that wants to isolate us. It is about bringing experts and persons from all walks of life together around the table to discuss our land, water, and environment. Together, we can dream and grow Soil Health for Nebraska Wealth!

The 106th Nebraska Legislature recognized the need to protect and improve our soil resources for generations to come and to ensure our ability to grow quality food and fiber through the passage of LB243. This bill created the Healthy Soils Task Force (HSTF) and directed it to do the following :

- 1. Develop a comprehensive healthy soils initiative for the State of Nebraska (covered in The Initiative section).
- 2. Develop a comprehensive action plan to carry out the initiative (covered in The Initiative and Implementation sections).
- 3. Examine issues related to providing farmers and ranchers with research, education, technical assistance, and demonstration projects (covered in Why Is Soil Health Important and Barriers and Constraints section).
- 4. Examine options for financial incentives to improve soil health (covered in Why Is Soil Healthy Important and Goal #4 sections).
- 5. Examine the contribution of livestock to soil health (covered in Livestock Impact On Soil Health section).
- 6. Identify realistic goals and timelines for improvement of soil health in Nebraska through voluntary partnerships (covered in Outcomes and Evaluation and The Initiative sections).
- 7. Review the Farm Bill and identify opportunities to leverage state, local, or private funds (covered in Goal #4 and Appendix F).

Early on in the process, the HSTF adopted the following Mission Statement: **To develop a positive, proactive plan for soil health to ensure an enriched, resilient, and sustainable future for the state of Nebraska**. To this end, the HSTF, along with many key stakeholders from across Nebraska, has researched soil health programs and activities in other states, assessed current soil health work being done in Nebraska (see Appendix A), and examined the issues as directed by LB243. While the emphasis of LB 243 is improving soil health, two major resulting benefits are improved water quality/quantity and reduced erosion. Therefore, in addressing soil health the HSTF report and recommendations will naturally address these two critical factors.



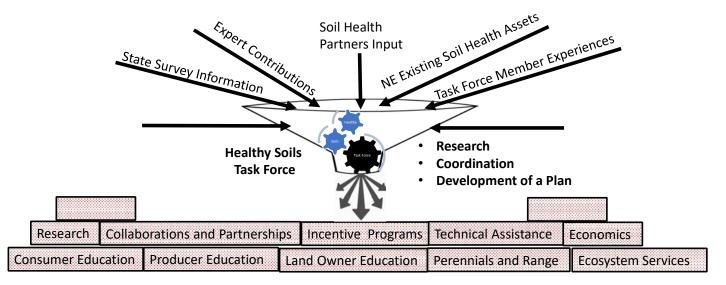
The HSTF initially divided into teams to research the soil health steps taken by other states. After assessing the findings, a more in-depth review was conducted on three state programs. In New York, the state's Land Grant Institution, Cornell University, had a significant influence on its program. In Indiana, the greatest influence came from the state's Natural Resources Conservation Service, and in South Dakota, it came from its producers. A common theme through all was the need for a mechanism to bring about formalized **collaboration, coordination, and communication - the 3 C's**.

The HSTF next subdivided into four subcommittees and added external stakeholders to take a detailed look at Education, Economics, Ecosystem Services, and the Initiative. Drawing upon the other states' best practices, subcommittee findings, assessing current soil health work being done in Nebraska, and the examination of issues as directed by LB243, the HSTF fashioned their recommendations. Prior to finalizing the report, a series of 25 listening sessions involving 31 groups were held with key stakeholders/partners in soil health. This feedback was analyzed and incorporated into the final report. A list of feedback participants is included in Appendix B. The image at the bottom of this page is a graphical representation of the process of gathering all the input and running it through filters to distill it down to a Soil Health Initiative.

The following report, findings, and recommendations are the culmination of these efforts. It is not intended to suggest nor create mandates or regulations. By being proactive in addressing key agronomic and environmental issues, the aim is to avoid what has happened in other states where lack of voluntary action brought about public pressure resulting in strict mandates and regulations. A 2019 resolution passed by the Nebraska Farm Bureau may sum it up best: "Nebraska agriculture needs to be proactive in addressing natural resources challenges in the state. We support initiatives, research and education that promote soil health, water quality, and soil/water conservation, to be implemented on a voluntary basis."

Producers and non-operator landowners are necessary partners in this effort. Agriculture is always changing and we want them to understand the numerous benefits associated with the soil health practices recommended as they evaluate management options. Foremost on the minds of the HSTF in the development of the Nebraska Initiative and Action Plans was increasing bottom lines for producers and non-operators while protecting the environment for future generations.

Before outlining the key components of this Initiative, we will define and describe soil health, discuss soil health principles, and explain why soil health is important and how to achieve it. We will also discuss some of the challenges and barriers to the adoption of these practices. We will look at economic examples to support soil health. This background is important since it provides a rationale for the goals that we present as part of the Initiative.





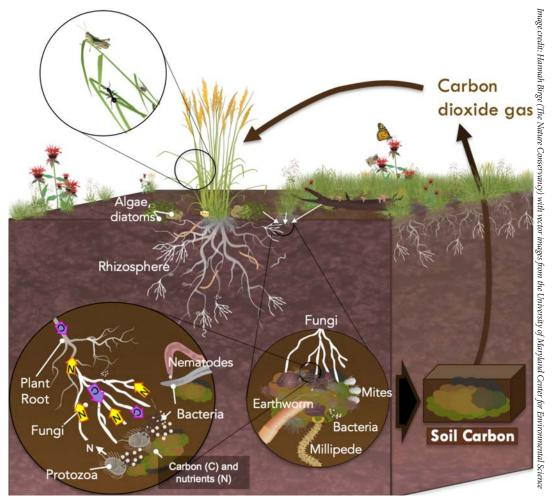
What Is Soil Health?

Soil is much more than "dirt" and goes far beyond being a medium in which to grow plants. Healthy soil is a dynamic, living, symbiotic ecosystem composed of the physical minerals (sand, silt, clay etc.), the chemical interactions between elements, and the biological organisms (bacteria, fungi, worms, plants) that live in the soil.

The term "soil health" implies that soil is alive, as the terms "healthy" or "unhealthy" describe the living and not the dead. Viewing the soil as a living ecosystem fundamentally changes the way soils are managed and valued. Understanding the many benefits that accrue from healthy soils encourages the public to support programs that encourage these practices.

There are many definitions of soil health but for the purposes of this report and this Initiative, soil health is defined as follows.

Soil health is the capacity of the soil to function as a dynamic living ecosystem that nourishes plants, sustains animals and people, and improves the environment.¹ A soil becomes healthier when organic matter levels are increasing (carbon sequestration), water infiltration rates are improving (reducing erosion, runoff, and flooding), and the soil's biological life is diverse and abundant.



Soil health is perhaps summed up best by Dr. Rattan Lal, Professor of Soil Science and founding Director of the Carbon Management & Sequestration Center at The Ohio State University:

I believe soil is a living thing. That's what soil health means, soil is life... As long as you are consuming the natural resources—food, water, elements—coming from the soil, you owe it to soil to put something back, to give something back, whatever you can.²



WHY IS SOIL HEALTH IMPORTANT?

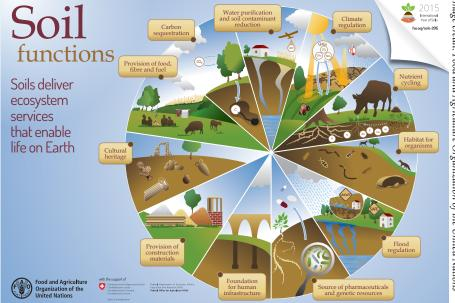
Soil is one of the most essential natural resources. It affects the food we eat, the water we drink, and the air we breathe. Soil is essential for life and is the foundation for plant growth and healthy food production. Nebraska ranks fourth nationally in total agricultural receipts and fourth in land in farms and ranches with 45 million acres (92%) of the state's total land area dedicated to farming, ranching, and livestock enterprises. This land base along with a bountiful supply of groundwater has resulted in a system of natural resources that are the lifeblood of Nebraska's way of life and agricultural economy. It is vital that we protect our state's soils in order to keep them healthy and productive for Nebraskans now and in the future.

Soil health is the capacity of the soil to function as a dynamic living ecosystem that nourishes plants, sustains animals and people, and improves the environment. In large part, this definition is also a description of the native prairie ecosystem that covered Nebraska soils generations ago and built the productive carbon-rich soils that bless the state. However, there is consensus among soil scientists that our soil has lost organic carbon since the advent of the plow. Experts tell us that American soils have already lost about half of their organic matter³, and Nebraska is no exception. Water and wind erosion have been significant factors in organic carbon loss and disturbing the soil through tillage has oxidized soil organic matter. In general, these losses have not resulted in lower productivity because yields have been increased through the use of improved crop genetics, inorganic fertilizers, irrigation, precision agriculture, and other agricultural advancements. However, the overuse of synthetic inputs can be det-

rimental to the soil biology and microbial life that are critical for the natural cycling of soil nutrients and the natural defense and health of growing plants.

Some modern farming practices have slowed down the organic matter losses and are working to restore soil carbon, improve water retention, and reduce nutrient loss. No-till farming (Nebraska leads the nation in no-till acres) reduces erosion, and precision agriculture can tailor nutrient applications to reduce the possible loss and increase net profits. While these practices have been positive, more needs to be done to possibly rebuild what has been lost.

Off-Farm Benefits of Soil Health



Environmental and other off-farm benefits of soil health are becoming more widely recognized. The off-farm benefits of soil health include increased food production, weather resilience, wildlife abundance, pollinator habitats, clean water, and carbon storage. Wildlife and pollinators benefit from increased food resources, improved water quality, less toxic chemical exposure, and development of cover. By combining precision conservation such as prairie strips and buffer strips to reduce nutrient loss, producers can maximize farm profitability and natural resource conservation. Conservation trees and shrubs can be incorporated as well. These unique approaches also improve landscape diversity, which builds greater agroecosystem resilience.⁴ For example, Schulte et al. (2017) illustrated that integration of prairie strips (i.e., 10% of croplands in perennial vegetation) into corn-soybean rotations led to a 3.5-fold increase in pollinator abundance, 2.1-fold increase in native bird species richness, 37% reduction in total water runoff, retention of 20 times more soil, and 4.3 times more retention of phosphorus. These results demonstrate the impact that strategically diversifying agricultural production can have on biodiversity and ecosystem services.⁵

Agriculture and society overall are increasingly sensitive to extreme weather events. Martha Shulski, Nebraska State Climatologist, stated that "antecedent conditions when combined with floods, droughts or extreme heat can influence the severity of impact for these weather extremes. Conservation practices, such as those that improve soil health, can lead to risk reduction and improved weather resiliency. The use of meta-data for "big-picture" decisions is needed."6

Improved Water Quality and Reduced Erosion-Sedimentation

Approximately 88% of Nebraskans depend on groundwater as their drinking water source. Healthy soil and a healthy soil microbiome provide natural filtration for precipitation that enters groundwater sources that are then utilized for drinking water. Perennial prairie soils are highly effective in water filtration. However, with many of these acres now converted to row crop agriculture, the decreased soil capacity to filter water has had a negative impact on groundwater quality.

The implementation of soil health practices will reduce sedimentation and nutrient and chemical losses into our lakes, streams, and groundwater. Nebraska as a state averages under the 5 ton per acre erosion maximum loss ceiling (RUSLE by the NRCS) but modeling has shown that within the state many watersheds are over 10 ton per acre losses. Runoff water causes erosion which leads to nutrient loading of surface water and contributes to sedimentation of reservoirs and prematurely ends the lifespan and capacity of dams. Soil that is protected



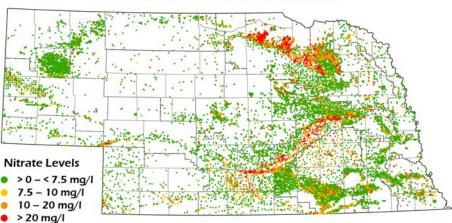
This rainfall simulator shows the effect of healthy and covered soils versus uncovered and unhealthy soils. The runoff water from the simulator is shown in the front row of jars. Trays 1 and 3 (uncovered soils) show significant runoff and sedimentation. The back row of jars shows rainfall infiltration through the soil profile and trays 2 and 4 (covered soils) show significant infiltration.

with a cover crop or with the residue from a past crop has much higher water infiltration rates and far lower rates of runoff. Soils higher in organic matter also use and hold nutrients more efficiently which increases productivity and profitability while decreasing the risk of nutrient loss.

The map on the right shows the most recent nitrate-N concentrations for 18,754 Nebraska wells.

Producer-implemented soil health practices can and are making a difference! A specific example of how soil health management techniques can improve and protect water is the Shell Creek Project in eastern Nebraska. Shell Creek runs from Newman Grove to Columbus and drains more than 300,000 acres. In 2006, the Environmental Protection Agency designated the waters as impaired due to the high concentration of atrazine. Thanks to a comprehensive watershed management plan that employed soil





Most recent recorded Nitrate-N concentrations of 18,247 wells from 2000-2019. (Source: Quality-Assessed Agrichemical Database for Nebraska Groundwater, 2020) Empty areas indicate no data reported, not the absence of nitrate in groundwater.

saving and building techniques, Shell Creek's water and aquatic life are now the healthiest they've been in decades. In 2018, the watershed made national history as the first stream to be delisted for atrazine from the EPA's 'Impaired Waters' list as a result of implementing a comprehensive watershed management plan. This accomplishment took more than 12 years to accomplish and was a collaborative effort between local producers, the NRD, UNL, NRCS, and other agencies. More than 240 landowners participated in the program, putting more than 340 conservation practices on the land, including no-till farming, filter and buffer strips, and cover crops. Governor Pete Rickets summed it up perfectly at the delisting ceremony held near Schuyler, NE on June 15, 2018:

This is the perfect example of how Nebraskans pull together to solve our common challenges. Working together, local community leaders collaborated with state and federal agencies, and together they are accomplishing their goals of cleaning up the watershed and being good stewards of our natural resources.



In 2008, the City of York purchased 400 acres of farm ground east of the city and developed into the City of York Wellfield. In the summer of 2017, the Upper Big Blue Natural Resources District approached the City of York with an idea for improving soil health which would in turn protect the city's drinking water: Project GROW (Growing Rotational crops On Wellfield).

Project GROW focuses on 160 acres of the total 400-acre wellfield and includes demonstration fields, community garden plots, a berry orchard, and an extensive pollinator habitat. Using no-till, diverse cover crops, and proven crop rotations, the project seeks to improve soil health, decrease soil erosion, and improve water holding capacity, all while maintaining profitability. One of the main goals of the project is to improve the quality of the drinking water produced from the wellfield, as a healthy soil acts as a filtering system to the aquifer and decreases nitrogen leaching and contamination.

Healthy Soils and Healthy People

Healthy soils are critical to human health as they are the foundation of the food system and nearly all food-producing plants grow in soil. Simply stated, without soil we have very little food to eat. Healthier soils produce healthier, more nutrient dense crops that in turn nourish people and animals. Indeed, soil quality is directly linked to food quality and quantity.⁷ Experts believe soil microbes could have a big impact on the nutritional content of our food. Moreover, the plants we eat and the dirt we come in contact with may also directly fortify our own gut microbiomes. The discovery of this link between soil health and human health has commanded the attention of big food companies, farmers, scientists, and environmental organizations, and it has sparked a research boom.⁸ In 2018, the Soil Health Institute gathered nearly 200 scientists and organization leaders for the first Conference on Connections Between Soil Health and Human Health. One result of the conference was defining the direct connection between soil health and human health. Assessing an economic value to the environmental and human health benefits provided by soil health is challenging and more research is needed to fully evaluate the connections.

Healthy Soils and Healthy Economics

Farming and ranching are complex businesses and staying in business requires making a profit. Like any business, owner/operators make management decisions based on whether the change will pay for itself and improve the producer's bottom line. While producers are engaged in environmental stewardship, they must balance that objective with making sure they can pay the bills. Innovators in the healthy soil movement are showing that adopting healthy soil management practices can assist them in meeting both objectives. A positive return on investment (ROI) can come from an increase in yield and/or a reduction in input costs. Soil health management practices must be economically viable; however, the key is to measure economic success in terms of net profit per acre over time and not yield per acre.

To build or restore the soil takes time, and sometimes short-term financial decisions conflict with long-term sustainability goals. Healthy soil management practices have a front-end cost in seed, equipment, and management and benefits cannot always be measured in the first year or two of implementation. The amount of time needed to produce a ROI depends on many factors, but because the benefits are cumulative, the returns continue to grow for many years. Evidence of this comes from a Cover Crop Economics study published by SARE⁹ that showed cover crop benefits to yield increasing with each year of use (see Table 1 below). In another example, a 2019 paper published in the journal "SOIL" confirms that crop yields of corn and wheat improved over time by 20% when soil organic matter increased from 0.5% to 1%, and when soil organic matter reached 2% additional significant improvements were achieved.¹⁰



Cover Crop Economics

Opportunities to Improve Your Bottom Line in Row Crops

	ONE YEAR	THREE YEARS	FIVE YEARS
Corn	0.52%	1.76%	3%
Soybeans	2.12%	3.54%	4.96%

 Table 1 - Percent increase in corn and soybean yields after one, three, and five years of consecutive cover crop use on a field.

 SARE, "Cover Crop Economics"

Because there may be a time gap between implementation of healthy soil practices and positive ROI, some form of additional sources of revenue would help encourage adoption of these practices. This can come in the form of per acre incentive payments such as the Environmental Quality Incentives Program (EQIP) and the Conservation Stewardship Program (CSP) through NRCS, or discounts to an operating cost like crop insurance. Some states already have local programs in place to encourage farmers to use practices that promote soil health.

Soil health economic benefits are varied and can be challenging to measure and understand. Increased crop yields and decreased input expense are fairly straightforward. Missing from the balance sheet are the economic impact gained from higher organic matter, conserved nutrients, reduced erosion, and increased resilience to weather extremes (droughts and floods). Avoiding potential losses and building future wealth through appreciated land value are also valuable but will not appear on an income statement.

The lack of economic data/ROI is one of the main reasons that the agricultural community shares for not adopting soil health practices. While some economic data exists, more case studies, testimonials, and especially long-term, peer-reviewed research are needed to inform Nebraska producers when evaluating risk in trying something new and substantiating the business case. This is particularly critical considering the thin profit margins that exist in agriculture today. UNL's Department of Agricultural Economics is proposing a new unit with the mission to support informed economic decision-making in agriculture through applied research and education. As a source of agricultural business management research and education, the unit could play a vital role in analyzing and interpreting data and conducting research in support of soil health economics.

While a number of producers are showing these practices do pay for themselves, it continues to be an area that needs advancement. Jeff Steffen, an HSTF member who farms near Crofton, maintains detailed production records showing the economic benefits of using healthy soil management practices. In a 2019 interview with the Nebraska Farmer, Steffen stated that adding cover crops to his system partially helped him exceed county corn yield averages with only 6 inches of irrigation water and 0.59 lb. of applied nitrogen per bushel produced versus many producers utilizing over 1lb. of nitrogen per bushel. Steffen also said:

You need a living root in the soil in order to reduce applied nitrogen...and I cut back on my nitrogen slowly over time. I've been able to go with all conventional soybeans now, saving on seed cost.

I don't have any insecticide or fungicide treatment costs, and I'm no-till so I don't have extra fuel expenses. By keeping things covered, we are able to reduce inputs, get as good or better yields and improve water infiltration and water-holding capacity in the soils. To truly build organic matter with cover crops, you really need to add that small grain to the rotation.¹¹

Jeff Steffen Crop Expenses vs. University of Nebraska 2019 Crop Budget				
Cost to Produce Bushel of Grain]
Crop	Lowest C	ost UNL Budget	Jeff Steffen's Farm	Utilizing cover crops and other soil health
Irrigated Corn (Pivot)	\$2.91		\$2.79	management practices allows Jeff Steffen
Dryland Corn	\$3.24		\$2.83	to be a low-cost producer of his crops
Irrigated Soybeans	\$7.45		\$6.52	which leads to profitability.
Dryland Soybeans	\$7.48		\$6.38	This table shows Steffen's cost of produc-
Winter Wheat		78 Bu/A	\$5.04	tion significantly lower than the bottom
Oats		120 Bu/A	\$2.90	end of UNL crop budgets.
Corn and	Soybean Yie			
Source: UNL 2019 Crop Budget, Jeff Steffen Farm Data 2016-2018				



Additional Economic Studies

• A Datu Research case study analyzing the Willis farm¹² from Northwest Missouri showed that cover crops had a positive impact on profit in three out of four years with an average gain in net income of \$17 per acre. The adoption of cover crops over the four years of this study produced benefits including yield increases, reduction of fertilizers, herbicides, and erosion-related repairs, and savings of hay by using cover crops for cattle grazing.

\$465.00 Total Value of 1% SOM per acre *Assumptions: 2,000,000 pounds of soil in top 6 inches **Relative ratio of nutrients: 100 Carbon/10 Nitrogen/1 Phosphorus/1 Potassium/1 Sulfur Source: Understanding Soil Microbes and Nutrient Recycling, Hoorman and Islam, Ohio State University, SAG-16-10 Table 4

of their soil resources.

.

The recent reThink Soil: A Roadmap to U.S. Soil Health study¹⁵ organized by

ing the challenging transition to soil health practices.

14 Why Is Soil Health Important?

A Cover Crop Economics study published by SARE¹³ showed cover crop use having positive impacts to both corn and soybean yields in five consecutive years and showed the most benefits in the drought year of 2012 (see Table 3). This study goes on to evaluate the special situations (compaction issues, grazing, conversion to no-till, a drought year, etc.) where cover

crops and other soil health practices pay off faster and show impressive net returns - especially the longer the practices are used. See Appendix C for the full analysis tables. An American Farmland Trust case study of the Thorndike Farm in Illinois¹⁴ analyzed the benefits and costs of adopting conservation tillage, nutrient management, and cover crops. Results showed their bottom line improved by \$34 per acre across 1,400 acres by adopting the soil health practices. In addition, they have seen

an increase in the water holding capacity, organic matter content, aggregate stability, and earthworm activity

In addition to increases in productivity and profitability, investments in soil health adds long term value to the land as well. For each 1% of soil organic matter, the value of the nutrients alone is \$465 per acre, and the extra water holding capacity of better soils may contribute to higher yields (see Tables 4 and 5). Consider the accumulation of wealth to the state as we build the organic matter levels back in Nebraska soils. To increase soil organic matter, some of the nutrients may be indigenous to the soil, others may have to be inputs.

	1 0			
Value of S			Water	
Nutrients	1% organic matter = 20,000 pounds*,		Crop	Prie
	50% carbon, C:N ration = 10:1**		Corn	\$3.2
Nitrogen	1000 pounds @ \$0.40 per pound = \$400.00		Wheat	\$5.0
Phosphorus	100 pounds @ \$0.40 per pound = \$40.00		Canola	\$9.0
Potassium	100 pounds @ \$0.20 per pound = \$20.00		POTENTIA	L PROFIT
Sulfur	100 pounds @ \$0.08 per pound = \$8.00		to deliver m	ore bushe
Carbon	10,000 pounds (5 tons) @ \$4/ton = \$20.00			
		i		

The Nature Conservancy gathered soil health economic information from a wide variety of sources for three important field crops: corn, soybeans, and wheat. The study estimated that for each 1% of these crop acres that adopted soil health practices, the annual economic benefits would amount to \$226 million of societal value through increased water holding capacity, reduced erosion and nutrient loss, and reduced greenhouse gas emissions. The study concludes that soil health could ultimately deliver \$50 billion of social and environmental benefits every year. The large economic benefits that accrue to the non-farming public are evidence that tax revenue should be used to assist producers and landowners mak-

Water Holding Capacity Value of Extra 1% SOM						
Crop Price Yield Value						
Corn	\$3.25	7 bushels	\$22.75			
Wheat \$5.00 6 bushels \$30.00						
Canola \$9.00 4 bushels \$36.00						
POTENTIAL PROFITS: The water in each additional 1% of soil organic matter has the potential to deliver more bushels.						

Table 5

Think Soil

While more academic economic studies will be important, case studies and testimonials such as these can inform and influence the emotions, trust and motivation of other producers deciding whether to try something new.

Soil Health and Organic Farming

An increasing number of Nebraska farmers are transitioning to certified organic production to meet a growing demand and to increase profitability. Certified organic operations in Nebraska sold \$185 million in products in 2019, an increase of 92% from 2016. The number of operations increased 47% during the same time period. In January

CROP YEAR CORN SOYBEANS 2012 9.6% 11.6% 2013 3.1% 4.3% 2014 2.1% 4.2% 2015 1.9% 2.8% 2016 1.3% 3.8%

er crops versus comparably managed fields with no cover crops. SARE, "Cover Crop Economics"

Table 3 - Percent increase in yield for corn and soybeans following cov-

2020, 110 farmers responsible for over 1.83 million acres attended a UNL Organic Transition Workshop in Mead, NE. Traditional organic practices are heavily reliant on tillage which can be detrimental to soil health; however, a growing subset of organic producers are implementing soil health management strategies such as cover crops, roller crimpers, weed flamers, diverse rotations, and livestock integration which are reducing the amount of tillage required and enhancing the health of their soils. Application of livestock manure in conjunction with proper use of cover crops can also improve soil health while providing for fertility needs in organic systems. As interest in organic production grows, it is important that organic producers understand and implement as many soil health management practices as possible.

Improved Quality of Life

A 2019 poll conducted by South Dakota State University in partnership with the South Dakota Soil Health Coalition queried both conventional-practice producers and soil health producers to assess their stress levels on a range of issues from market price volatility to extreme weather events. They were also asked to assess current and future operation profitability, input cost pressure, and natural resource conditions for generational succession. Results indicate that a significantly higher percentage of farmers implementing soil health-improving practices in their operations experience less stress, are more satisfied with farming, and are more optimistic about their futures than their conventional farming peers. Producers using a greater number of soil health practices reported less stress, greater farmer satisfaction, and greater optimism. The soil health producers were also almost twice as confident that their operation is well positioned for generational succession.¹⁶ The importance of this was underscored in the HSTF 2020 Statewide Producer Survey. More than 80% of 267 producers gave a High or Very High rating for "I want to leave my land better for the next generation" as an incentive to make changes that improve soil health (see Appendix D).





Summary

Perhaps the best summation of why soil health is important is another quote from Dr. Rattan Lal:

> Soil health determines the productive capacity of any agricultural practice... By improving soil health, we can produce more from less: less land, less water, less fertilizer, less pesticides, less environmental damage, less emission of greenhouse gases.



The Principles of Soil Health

While the art and science of implementing soil health practices will be unique to each producer, the basic principles of soil health are universal. There are five widely recognized Soil Health Principles which are summarized by the NRCS North Dakota Soil Health Specialist Jay Fuhrer.¹⁷ These soil health principles do not replace but rather complement and strengthen structural conservation practices such as terraces, grassed waterways, riparian buffers, and windbreaks. These more permanent conservation practices can further protect soil and water resources and ensure the effectiveness of individual farm production systems based on the site's specific needs.



Keep the Soil Covered

Soils need to be covered (armored) with residue from previous crops, or from the living canopy of a growing crop or cover crop. This armor protects the soil from the sun and weather, reduces or eliminates wind and water erosion, increases water infiltration, reduces evaporation, moderates soil temperatures, reduces compaction, suppresses weed growth, and provides a habitat for soil biology.

Minimize Soil Disturbance

Any productive ecosystem must have limited disturbance or disruptions in order to thrive. Minimizing soil disturbance can help restore soil organic matter. Soil disturbances can be physical (tillage, erosion, compaction), chemical (over-application of nutrients and pesticides) or biological (overgrazing and monocultures). While it is impractical to eliminate all disturbance from a production agriculture system, the amounts and the effects should be minimized whenever possible.

Maximize Diversity

Our soils were built over time, as diverse plant communities grew in harmony with diverse soil microbial populations to create a symbiotic ecosystem that provided forage for an abundance of wildlife. Production agriculture has replaced polyculture perennial landscapes with monoculture annual landscapes, leading to a less diverse soil microbiome. Diverse crop rotations and diverse cover crop mixes are needed to broaden the biological community of our soils. More diverse rotations also allow for easier livestock integration, manure applications, and timely cover crop plantings.

mage credit: Jimmy Emmons

Maximize Life and Growth of Plants

A healthy soil ecosystem requires plants to be continually living and growing, capturing sunlight, carbon dioxide, and water, and turning it into carbohydrate sugars and oxygen (photosynthesis). Much of this sugar is released into the soil to support the microbiome which in turn nourishes and protects the plant community. Most Nebraska farms grow cool or warm season annual crops, which have a dormant period before planting and/or after harvest. Cover crops can fill that dormant period and maximize both photosynthesis and the biological life of the soil.

Photo shows plant root exudates leaking out to feed soil biology.



Animals have long played a collaborative role with plants and biology to develop our soils over time. Livestock's impact on soil health is the cumulative effect of plant biting, saliva, urination, defecation, trampling, and all the other ways that grazing animals impact plants and soil. Using livestock manure to fertilize fields can substantially increase the soil's organic matter with improved water-holding capacity.

A sixth principle of context integrates the five agronomic principles and the diversity of individual operations and regions. It is not an agronomic principle but it is necessary to fully understand and effectively apply the Five Principles of Soil Health.¹⁸

Know The Context

The agricultural, economic, and social context that each producer operates within must be considered when implementing soil health principles. Nebraska resources are very diverse and differences in climate, topography, and soil types matter when it comes to soil health management. The five preceding principles will successfully work in every county in Nebraska, but they need to be skillfully applied within the local context to target the specific goals and objectives of each producer.



6 Core Principles of Soil Health and Regenerative Agriculture

These principles of soil health are often practiced in a system of agriculture referred to as Regenerative Agriculture, which is a system of farming principles and practices that increase biodiversity, enriches soils, improve watersheds, and enhance ecosystem services. Conservation tillage, cropping system diversity, minimized field traffic, or any practice that increases the resiliency of the soil to drought or other extreme weather events are considered regenerative practices. Large food companies such as General Mills, Cargill, Walmart, Unilever, Dannon, and Nestle are encouraging and subsidizing regenerative agriculture practices for producers in their supply chains.

LIVESTOCK IMPACT ON SOIL HEALTH

Livestock have always been part of the ecosystem that has produced food for humans and developed the deep, productive soils found in the Great Plains. However, because of economies of scale, specialization, and policies, fewer Nebraska farming operations now include livestock as part of the overall enterprise. Without integrating livestock in some way into a farming system, implementing a successful and profitable soil health improvement plan is more difficult.

There is no substitute for the positive effects of animals grazing growing plants; their hooves break up the soil crust, crushing plant matter and creating mulch, cycling nutrients and allowing sunlight to reach new plants. Livestock saliva, urine, and dung add valuable biology to the soil and provide for natural fertility. Livestock integration can be very profitable as animals perform very well and the cost per ton of feed from a grazed cover crop is usually far less than the cost of harvested hay or silage. Including livestock in a statewide soil health initiative is critical since close to half our land resource is devoted to the feeding of animals through forages or grazing.



Practice and research is showing that, when managed with the other principles, adding livestock to

Cattle grazing on a cover crop mix of cereal rye and winter peas, planted after oat harvest. A win for the soil, a win for the cattle, and a win for the environment.

a system can enable a more self-reliant farming system. Ron Bolze, HSTF member, Chadron State College professor, and the Nebraska Grazing Lands Coalition Coordinator stated:

The reintegration of livestock has management challenges but the potential benefits to soil and profitability are significant. Using proven grazing principles, soil health can be increased on pastures, native range and grazed crop acres. With 22 million of Nebraska's 45 million farm and ranch acres in rangeland and pastureland, half in the sandhills, the potential impact is significant. Incorporating the grazing ruminant has the potential for the greatest enhancement in soil health over time.

Grazing management of perennial plants is continually improving. Managed rotational grazing techniques benefit both the land and the animals. It results in increased native grass production and restoration of vegetation on degraded land, thereby increasing soil organic matter. Dr. Richard Teague from Texas A&M AgriLife Research has shown that ranchers practicing proper grazing principles have been able to increase organic matter levels by 50% in a 10-year period compared with conventional grazing practices, while at the same time greatly improving profitabil-

ity.¹⁹ Results from studies conducted by Arizona State University School of Sustainability²⁰ show that with just 5 years of managed grazing, significant improvements are achieved with increases in soil organic matter, soil carbon, root structure, depth and mass, soil structure, aggregation, and apparent soil life.

	÷	• •	• •			
Texas study - soil, carbon, nutrients and water						
Grazing System Heavy continuous Light continuous Multi-paddock						
Soil organic matter	3.1	4.4	4.86			
Fertility CEC	24.6	23.7	27.4			
Water-holding (gal./ac.)	55,700	79,059	87,324			
Source: Richard Teague, Texas Agri-Life Extension						



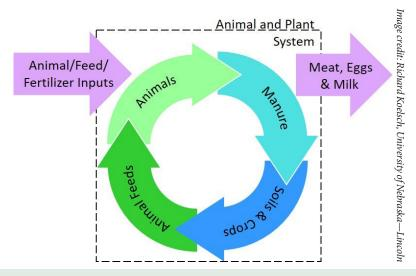


Another opportunity for many farms in Nebraska is to utilize the manure produced from the many livestock (cattle, swine, and poultry) facilities across our state. The application of manure to cropland can improve the soil's physical, biological, and chemical properties. The high concentration of organic carbon and nutrients in manure make them a soil amendment that can't be duplicated by commercial fertilizers. The nitrogen and phosphorus supplied are typically in a slow release organic form that is less susceptible to environmental losses than most commercial fertilizers. When manure applications are combined with proper use of cover crops, nutrients can be sequestered and cycled very safely



and effectively. As with any fertilizer, application rates must be matched to crop nutrient requirements. Distance to fields is a challenge since raw manure is expensive to haul and apply. Developing inexpensive composting and dewatering systems or ways to decentralize some feeding operations will be crucial to getting the manure benefits on more farms.

In early 2020, a faculty team from University of Nebraska, University of Minnesota, and Iowa State University surveyed 957 farmers and their advisors on the benefits and barriers to manure use.²¹ 70% responded that "Fertilizer and manure regularly complement each other in crop fertility programs



Integration of animal and crop production allows producers to manage nitrogen, phosphorus and other nutrients in a circular economy. Farmers recycle these critical nutrients from animal waste and manure back to the soils which is turned back to animal feed. Nutrients are added to the farm when animals, feed, and fertilizer are purchased (input arrow). These inputs must offset the nutrients leaving the farm as meat and milk (output arrow) as well as any nutrient losses in the system (e.g. nitrogen lost into the air). The efficiency of this nutrient recycling process impacts both the nutrient losses experienced by the agricultural system as well as its economic sustainability.



PRODUCER PROFILE

Logan Pribbeno (@Nebraskero on Twitter and Instagram) and his family operate the Wine Glass Ranch in Chase County, north of Imperial, NE. Their family farms 5,000 dryland acres, rents irrigated corn, and manages 1,200 cows and 4,500 steers/heifers on 18,000 acres, plus hunting/outfitting opportunities. Logan believes that cattle integration is the "magic" that turns soil health into profit. Wine Glass no longer applies phosphorus or potassium to its fields, and has also reduced nitrogen. Additionally, Logan has opted not to apply nitrogen to his fields in the fall. Fifty years ago, farmers integrated cows in their operation through farmer-to-farmer partnerships and he'd like to see that popularized today.

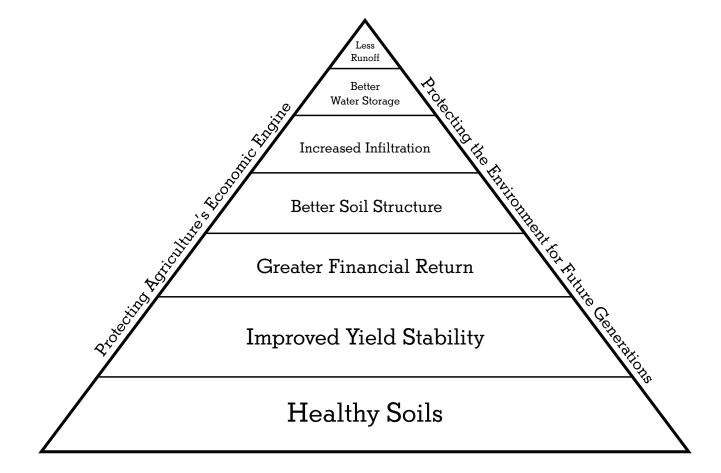
The Soil Health Movement

Farmers and ranchers around the world are experiencing a number of challenges. These range from shrinking profit margins to increased public scrutiny concerning the impact current agricultural practices have on the environment. It is a huge task and a delicate balancing act for Nebraska's farmers and ranchers to produce food and fiber for a growing world population, while maintaining profitability and protecting natural resources and health. Soil quality, erosion, water quality, and net income are all issues that are inextricably linked to the soil. Increased knowledge through educational programs on the value of healthy soils and the restoration of carbon has led to a growing soil health movement.

This movement is worldwide; in applying these soil health principles to Nebraska, it is important to develop a mix of principles that best fit the state's diversity of conditions. In Nebraska, innovative farmers, ranchers, researchers, government agencies, non-government organizations, and agribusinesses are taking the lead at developing and promoting a widespread focus on soil health.

Those associated with the soil health movement are finding that healthier soils lead to improved yield stability and greater net financial returns over time. Healthy soils improve soil structure, resulting in increased infiltration rates and water storage capacity in the soil profile. This makes the soil more resilient to drought, flooding, and erosion, thereby reducing runoff of sediment and chemicals into surface water which protects the public investment made in flood control structures and dams by keeping the sediment and other contaminants out of the reservoirs. These producers are building wealth in their land through enriched soil and protecting both the economic engine and the environment for future generations.

Recently, increased interest in rewarding producers for implementing soil health practices has led to the creation of several programs in the private sector. In early 2020, the USDA announced a new Innovation Initiative that includes enhancing carbon sequestration through soil health and forestry, using innovative technologies and practices to achieve net reduction of the agricultural sector's current carbon footprint by 2050 without regulatory overreach and reducing nutrient loss to improve water quality. Additionally, multiple carbon sequestration programs are being launched where farmers will be able to generate additional income by selling carbon credits.



20 The Soil Health Movement



Companies and organizations that have officially supported the Growing Climate Solutions Act.

The Growing Climate Solutions Act²² was introduced into the US Senate in June 2020 and is designed to break down barriers for farmers interested in participating in carbon markets so they can be rewarded for climate-smart practices. The bill has the support of the American Farm Bureau Federation, National Corn Growers Association, McDonald's, Microsoft, and over 40 farm groups, environmental organizations, and Fortune 500 companies. The House version of the Act was also introduced in June with Nebraska Congressman Don Bacon as a lead sponsor and Congressman Jeff Fortenberry as an original sponsor. The educational programs of the Initiative would assist producers in learning climate-smart practices and qualifying for the carbon credit markets. Zippy Duvall, American Farm Bureau President says:

> America's farmers and ranchers have made tremendous strides in reducing our carbon foot-

print, with overall greenhouse gas emissions under 10 percent for our industry. As we endeavor to do more with less, we are always focused on doing better and working together to protect the natural resources we all enjoy.

Many Nebraska commodity groups and farm representative organizations have developed solid sustainability plans as well. For example, one of the main components of the strategic vision plan for the Nebraska Corn Board is "Ensuring Sustainability."²³ They state that Nebraska corn farmers are faced with the challenge of producing crops necessary to meet local, national, and international demands while maintaining the quality and quantity of resources for future generations. Improved soil health and improved quality of water resources are listed as longterm results of improved production practices.

BARRIERS AND CONSTRAINTS

With the many demonstrated benefits of implementing soil health practices, one might ask why the adoption and application rate of these principles is not higher. The 2017 Census of Agriculture reports the overall national use of cover crops at 15.4 million acres of cover crops grown on acres of harvested cropland, which is about a 5% adoption rate. While Nebraska has led the nation in no-till adoption, less than 5% of cropland acres across the state utilize cover crops. While soil health practices have many positive benefits, there are many barriers and constraints that are keeping Nebraska farmers from more broadly implementing cover crops and other soil health practices.

Education and Information Availability vs. Producer Awareness

Nebraska key stakeholders (UNL, NRCS, NRDs, nonprofits, agribusinesses) provide data and informational resources and conduct soil health education events. However, a relatively small percentage of producers take advantage of these opportunities. Additionally, very few outreach and education efforts have been directed toward crop advisors, co-op agronomists, farm managers, lenders, and non-farming landowners. More education opportunities are needed for all groups but to maximize this investment, greater coordination and awareness between key stakeholders is needed.

Understanding the Economic Impact of Soil Health Practices

Producers see the immediate expenses involved in implementing soil health practices, but the return on that investment (ROI) is not always observed immediately and is not as easily measured or understood (as compared with conventional crops). Return on physical investments such as equipment, terraces, or tiling are easier to see but many soil health benefits are compounding and cascading and can not be measured in the first year or two of implementation. More data is needed to impart that knowledge to producers.

Non-operating Landlords

40% of Nebraska's agricultural land is tenant farmed. Economically it is often difficult for the tenant to invest in soil health practices that will improve long-term productivity and value of the land when their farming tenure may be short. Landlords need to understand the value of soil health and encourage longer-term leases to facilitate the adoption of practices.

Lack of Adequate Incentives and Discounts for Adoption

Implementation of soil health practices may require initial investments of equipment and education. These investments need to be encouraged and partially offset with incentive programs that encourage ongoing use of soil health management even after the incentive program has expired.

Universal Soil Health Measurement Standards

Much like assessing human health through various medical tests, having an appropriate, well defined, and well-understood set of soil health measurement tests will allow better monitoring and evaluation of soil health needs and on-farm progress in Nebraska fields and rangeland. Soil health measurement standards need to be widely agreed upon, adopted, and promoted within Nebraska by all soil health stakeholders.

Corn-Soybean Rotation and Cover Crop Implementation

The dominant crop rotation on the majority of Nebraska crop acres is corn and soybeans. When the fall harvest is late, the time needed to establish a successful cover crop is limited. This reason was identified as the top barrier to overcome in the response of over 120 farmers from surveys conducted by the HSTF and UNL Extension events. (see Appendix D for full survey results.) Some innovative producers are experimenting with interseeding cover crops in corn prior to harvest, and while this sometimes works, much more research on this practice is needed. Cereal rye is very cold-hardy and can be planted later in the season or frost seeded and is often successfully used as a cover crop prior to soybeans. Cereal rye before corn can also work well but is much more challenging. In arid environments, there are legitimate concerns that cover crops may compete for limited moisture.

Increased Management Requirements for Soil Health Practices

The increased management and labor required to implement soil health practices can be a barrier. Cover crops typically require an additional equipment pass after harvest for seeding, which is often difficult when labor and appropriate seeding time is limited. Maintaining existing no-till acres is also challenging as herbicide-resistant weeds have become a major issue and decreased effectiveness and increased cost of herbicides have driven some producers back to tillage. Management considerations and training are also needed to expand crop rotations, improve nutrient and manure management, irrigation efficiency, and cover crop termination.

Integration of Crops and Livestock

Lack of infrastructure (fences and water) and the lack of time and management capacity have kept many Nebraska producers from integrating livestock into their systems. When farm incomes are down overall, the extra risk of beginning these practices becomes a barrier to implementation. There is a pressing need for assistance in integrating livestock on row-crop land, and an opportunity to educate land-owners about potential benefits.

Soil Health Education for Pasture and Range Management

Soil health research and education have focused largely on cropland acres, but our grassland resources are just as important to protect and improve. More educational resources need to be developed towards soil health in pasture and range. The expanded use of portable fencing and water systems on row-crop lands are being developed which would provide another manner to support producers.

The Initiative - Soil Health for Nebraska Wealth

Considerable efforts are being made to restore Nebraska soils to a healthier state; however, the scope and rate needs to increase. A multitude of entities are currently involved in providing education, technical assistance, research, and demonstration on various aspects of healthy soil principles and practices (see Appendix A). Some excellent programs have been created and made available but adoption is still limited. More communication and awareness is needed as research findings show that positive predictors of conservation practice adoption included positive attitudes and awareness of conservation practices and programs.²⁴ The HSTF concluded that the following factors need to be addressed in order to bring about rapid, widespread adoption of soil health practices.

- 1. Develop better methods to measure and quantify soil health.
- 2. Improve coordination, collaboration, communication (the 3 C's) between existing programs.
- 3. Be more tactical in determining who the audience is, what programs are offered, and how.
- 4. Increase producer, non-operating landlord, and public soil health awareness and knowledge.
- 5. Demonstrate best soil health practices and benefits in real-life situations on a regional basis.
- 6. Focus on the economic benefits of soil health through research, case studies, and testimonials.
- 7. Enhance learning through peer-to-peer, mentoring, and train the trainer methods using the latest technology.
- 8. Increase research around soil health.
- 9. Actively pursue multiple sources of funding for new programs and incentives.

Addressing these factors is the basis for a Healthy Soils Initiative to remove adoption barriers and constraints and accelerate the adoption of soil health awareness and adoption. Asking, "How can we do better?", is the essence of the Initiative's goals and corresponding action plan to make it happen.

Thirty-five states²⁵ have or are developing Statewide Soil Health Initiatives. Our approach is based upon best practices but particularly one key mantra: the direct, consistent, and foundational involvement of producers in the system's change process. Farmers, ranchers, and non-operating landowners are the ones who have the final say on their management practices. This was stressed in a recent research project led by Andrea Basche, UNL Assistant Professor of Agronomy, where staff and board members of Nebraska NRDs were interviewed. A majority of respondents felt that soil health would best be impacted by "more interest from farmers" but, surprisingly, did not see increased funding or personnel as the top influence. Several comments stressed that investing in relationships with producers would result in immeasurable benefits.²⁶

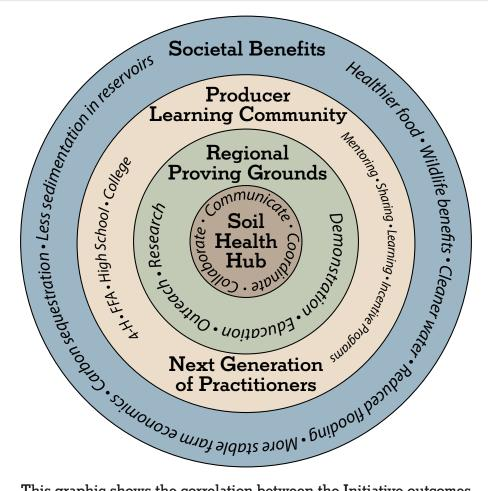
The HSTF proposes an Initiative that is a visible, coordinated, highly publicized statewide campaign throughout Nebraska to protect and enhance the health of its soils by increasing awareness and adoption of soil health principles. With input from the feedback sessions, the theme selected by the HSTF to promote the Initiative is "Soil Health for Nebraska Wealth." This theme stresses the value of soil and water resources to Nebraska and the importance of soil health to the economic future of its farmers and ranchers.



In compliance with Legislative intent and to meet "best practice" from across the nation, participation in the proposed Initiative will not be achieved through mandates or regulations but rather through voluntary partnerships and participation with producers, key stakeholders, and the public. While there will be many complexities to the adoption of soil health management principles and practices, the Initiative considers all farmers, ranchers, and landowners as potential participants, and all other interested and concerned parties as potential stakeholders. The Initiative goals are designed to build capacity and collaboration without adding unnecessary bureaucratic layers.

Initiative Goals

- 1 Establish the Nebraska State Soil Health Hub with Regional Proving Grounds
- 2 Form a Nebraska Statewide Producer Learning Community
- 3 Develop the Next Generation of Soil Health Practitioners
- 4 Recruit \$50,000,000 in Additional Soil Health Funding and Incentives Over the Next 10 Years
- 5 Create Nebraska Soil Health Benchmarks and Measurements of Success



This graphic shows the correlation between the Initiative outcomes and the positive benefits for the entire state of Nebraska.

Action Plan for "Soil Health for Nebraska Wealth"

Goal 1: Establish the Nebraska State Soil Health Hub with Regional Proving Grounds *Rationale*

After analyzing existing efforts (see Appendix A), the HSTF sees potential for these groups to have greater impact by working more cooperatively with a common plan of action. By working collectively, the resources of NRDs, UNL, NRCS, and other stakeholders in soil health would be better utilized. These factors were repeatedly stressed during conversations with national leaders and the review of other states' Soil Health Initiatives. A general theme that emerged from the research confirmed that coordination of soil health efforts is often lacking but will be needed to ensure Nebraska's status as a powerhouse agricultural state and be the leader in natural resource conservation.

The HSTF recommends the formation of a Nebraska State Soil Health Hub within the overall Initiative. The Hub would create a centralized means to facilitate enhanced coordination, collaboration, and communication among existing entities in partnership with producers and non-operating landowners to carry out the goals of the comprehensive Initiative. The Hub should not be another layer of bureaucracy or duplicate what is already going on, but a mechanism to bring all soil health stakeholders together, building upon and enhancing existing efforts with the addition of new, voluntary approaches to fill gaps.

Soil Health Hub Purposes and Structure

- The purpose of the Hub is to bring UNL, NRCS, NRDs, NDA, and other agencies, organizations, producers, and landowners together into a formal partnership, utilizing a common blueprint to address the Initiative's soil health goals and timelines.
- Promoting the Initiative as a statewide campaign to enhance efforts to protect and improve soil health.
- Working in partnership will reduce duplicated efforts and disconnected programming, ensure the delivery of a consistent message, and reduce chances for programmatic gaps.
- Including producer input and involvement in the process will enhance and strengthen the effectiveness of education, technical assistance, in-field demonstrations, and applied research programs.
- The creation of this Hub would increase the competitive position of Nebraska in obtaining funds from grants, corporate partnerships, and ecosystem service programs (Goal #4) as it creates a point of contact for those wanting to connect to Nebraska's soil health programs. These funds would focus on incentives and markets to help producers in their soil health journey.
- The Hub would be governed by a Board of Directors that includes representation from the principal soil health partners as well as strong producer representation.
- An Advisory Committee made up of additional representatives from the soil health community would be formed to offer additional input and guidance.
- Full-time staff would be required to carry out the directives of the Board of Directors. Potential staff could include an Executive Director along with staff having expertise in economics, fundraising, communications, and administrative support.
- A 501(c)(3) organization would likely need to be formed to ensure the staff is independent and equally responsible to each of the partners with direction given and performance evaluated jointly by the Board.

Soil Health Hub Activities

The activities of the Soil Health Hub will be set by the Board of Directors and may include but not be limited to:

- Coordinate, collaborate, and communicate planned soil health activities across Nebraska.
- Promote soil health benefits, principles, and practices to producers, landowners, and consumers.
- Document the economic viability of adopting healthy soil management practices.
- Identify and initiate projects where more research is needed to remove adoption barriers.
- Create and facilitate the Producer Learning Community (Goal #2).

Goal 1: Establish the Nebraska State Soil Health Hub with Regional Proving Grounds 25

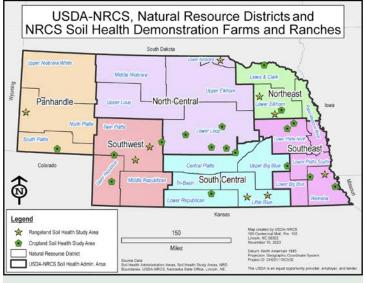
- Recruit soil health market incentives and investments for producers and landowners (Goal #4).
- Seek and acquire the financial resources needed to carry out the Initiative.
- Develop and maintain a centralized website for Nebraska soil health information.
- Facilitate, coordinate, and communicate the six regional soil health proving grounds.

Soil Health Regional Proving Grounds

Nebraska has a unique diversity of soils, topography, rainfall, cropping systems, and other environmental factors. While soil health principles apply statewide, one set of practices will not fit the entire state and can differ by region, farm, and ranch depending on what is needed to reach the desired healthy soil standards. The HSTF recommends

the creation of Regional Proving Grounds (RPGs) to provide ground-truthing of soil health practices. A proving ground is a term used throughout industry and the military as a "place for scientific experimentation or testing or a place where something is developed and tried out."²⁷

The HSTF suggests dividing the state into six regions: Panhandle, Southwest, North Central, South Central, Northeast, and Southeast. These six regions correspond to Nebraska's six distinct agro-environmental regions, NRCS land management areas, Natural Resource District boundaries, and the Nebraska Extension Engagement Zones. These RPGs will allow for region-specific experimentation, testing, and demonstration to "prove" and analyze the agronomic, economic, and environmental viability of soil health practices.



NRD borders are approximated within the USDA-NRCS areas.

Characteristics and Functions of Regional Proving Grounds

- Study how livestock can best be integrated into farming systems.
- Develop, demonstrate, and educate best practices for managed grazing.
- Address areas of greatest need within each region.
- Show how soil health management systems can be beneficial to wildlife populations.
- Operate living classrooms to educate producers, landowners, and consumers.
- Utilize existing infrastructure of NRDs, UNL Research, and NRCS research and demonstration farms.
- Direction and coordination of the RPGs would fall under the Soil Health Hub with extensive use made of appropriate existing personnel, including UNL Extension Engagement Zone Coordinators and Agents, NRCS field personnel, and NRD staff.
- The UNL On-Farm Research Network should also be utilized. This network works with 60 producers each year to conduct 80-100 on-farm research studies and has gained a reputation as a reliable and unbiased source of information.²⁸
- The Rogers Memorial Farm, a long term no-till research farm owned and operated by UNL, should be used as a model of how effective these RPGs could be.
- NRCS and UNL have partnered since 2017 to establish 17 soil health demonstration farms and 9 research ranching sites (designated by stars on the map above). The successes and experiences of this partnership should be utilized as well to develop unique long-term sites on producers' fields and grassland.
- Increase support for producers to offset the risks involved in implementing soil health management systems.

26 Goal 1: Establish the Nebraska State Soil Health Hub with Regional Proving Grounds

Goal 2: Form a Nebraska Producer Learning Community

Rationale

Concern for agricultural productivity and profitability, food quality and security, environmental resilience, ecosystem sustainability, and increasing weather variability has resulted in soil health moving to the forefront of many producer conversations. One outcome is that producers in several states have formed producer-led organizations to address soil health. 37 states, including Colorado, South Dakota, and Kansas, have formed such organizations and can serve as models. Most of these producer organizations were formed because the members wanted to learn and enhance their working knowledge and promote soil health practices to others.

The HSTF recommends the creation of a statewide Producer Learning Community (PLC). The PLC would bring together like-minded people to foster learning, capacity building, and knowledge gathering, and generate information to guide informed decisions. A formal organization of progressive producers in soil health will provide leadership in addressing farm economics, resource stewardship, and the management of environmental issues on working farms and ranches. Working together, producers will be more empowered and can have a greater influence than working alone.

The Nebraska approach will be somewhat different from other states' producer groups in that the PLC would not be a stand-alone organization. It is a key component of a three-pronged approach, along with the Soil Health Hub and Regional Proving Grounds, to increase the pace of healthy soil management practice adoption. The producers themselves will be integral to the educational and change process. Farmers and ranchers talk to one another and trust what other farmers and ranchers tell them. Modern technology allows interaction with producers utilizing best soil health practices wherever they reside. Although this would be a statewide organization, it might be useful to subdivide the Producer Learning Community along the RPG lines for more locally targeted meetings and learning.

Like many producer groups, a small fee (\$50 or less) from members to show commitment to the organization and provide some operating capital for programs and services is recommended. The majority of the operating and administrative costs of the PLC would be funded by the Hub, and administrative and coordinator duties would fall to Hub personnel as well. Potential members would include farmers and ranchers who are using healthy soil management practices in their operations as well as those who are interested in learning more. Landowners, agriculture support workers, agribusinesses, and consumers would also be welcomed as members in the PLC.

The PLC would work closely with the Hub to communicate the needs and challenges of producers and non-operating landowners. Their involvement as a formal component of the Soil Health for Nebraska Wealth Initiative may be the most important factor leading to success. One Producer Learning Community member from each of the six Regional Proving Grounds could serve as a representative on the Hub Board of Directors.

Outcomes

A successful Producer Learning Community would have the following outcomes:

- Sponsor formal workshops, courses, field days, educational programs, mentoring, informal networking events, online groups, etc., to provide members with the latest soil health information and developments (with the assistance of the Hub).
- Allow members to serve as mentors, providing tours, and sponsoring education and training events on their farms.
- Provide practical and local resources for producers who are interested in beginning to implement soil health practices.
- Leverage and extend the influence and the work of UNL, NRCS, and NRD education programs.
- Participate and inform the Nebraska NRCS Soil Health Producer Advisory Board and the Local Working Groups of the NRD/NRCS regions to collaborate and deepen soil health understanding with technical service providers.
- Explore precision technology and the role in natural resource conservation and economics.

Goal 3: Develop the Next Generation of Soil Health Practitioners

Rationale

While the first two Initiative goals focus on existing soil health producers and technicians, the HSTF also wanted to look to the next generation of soil health practitioners. We feel that it is imperative to build training systems and educational frameworks to encourage, recruit, and train young people who are interested in soil health careers. Additionally, we want to expose all young people to the benefits of soil health so that the next generation of consumers will be soil health savvy. We need to facilitate the development of the next generation of farmers, ranchers, technicians, conservationists, educators, entrepreneurs, agronomists, agribusiness workers, and leaders to ensure a productive and sustainable future for Nebraska.

Throughout our input-listening sessions, the entities and organizations (i.e., Nebraska Cooperative Council and NRDs) indicated it was extremely difficult to find qualified employees with backgrounds and/or experience with soil health. This shortage of workers is magnified by the increased need to find qualified people for open positions. Couple this with the increasing average age of the Nebraskan farmer/rancher (56.4 years old) and there is a looming workforce crisis that needs to be addressed.²⁹

Activities and Outcomes

- Develop programs with FFA, 4-H, and other K-12 programs to nurture relationships with Producer Learning Community members to teach soil health principles and share agricultural experiences.
- Collaborate with UNL, community colleges, and other post-secondary educational systems to establish soil health scholarships, internships, and job placement to support students as they progress through high school and post-secondary education.
- Facilitate post-high school soil health internships between graduates and agribusinesses, NRCS, UNL, NRDs, Vocational Agriculture instructors, and other organizational stakeholders within the soil health realm.
- Support young producers through Beginning Farmer-Rancher soil health incentive programs and mentoring programs.
- Assist in the transition of land stewardship for retiring farmers to young soil health producers.
- Develop capacity with UNL Extension, NRCS Support, NRD staff, and other core agricultural community networks to support rural communities in building leadership and resiliency.
- Develop annual "Soil Health Educator Boot Camps" for all interested K-12 educators and trainers.
- Develop training sessions for ag bankers, ag insurance, farm management companies, etc., on soil health and involve the RPGs as a lab-based approach over multiple years.
- Utilize digital and social media platforms to share positive soil health experiences to all audiences but specifically young people.
- Encourage programs like UNL's Engler Agribusiness Entrepreneurship Program to spend sufficient time focusing on soil health-related facets of agriculture.

An example of what we need more of is a project recently completed at the Lewis and Clark NRD. It is a pilot project with UNL, NE Game and Parks, NRCS, Bazille Water Management Project, local co-ops, and agronomists, producers, and students from Dr. Andrea Basche's Ag Business 405, the senior capstone course on integrated farm management. Over the course of the semester, students met and interviewed five producers. They analyzed soil tests, yield maps, marketing, and livestock. Their challenge was to make three recommendations for areas that the producer wanted to address as well as challenges that were identified by the students. By establishing real-world soil health experiences for future producers, agronomists, teachers, and conservationists, we can give them a head start into their careers.

Goal 4: Recruit \$50,000,000 in Additional Soil Health Funding and Incentives Over the Next 10 Years

Rationale

The HSTF believes it is far better to incentivize farmers and ranchers to adopt healthy soil management practices rather than to regulate them into it. Incentives can be an effective way to encourage producers to try new things, but widespread incentive programs require large scale funding. NRCS programs like EQIP and CSP are effective but limited, with less than 8% of all cover crop plantings in Nebraska being program funded. Additional incentives beyond these existing programs are needed to advance soil health in Nebraska. One of the priorities of the newly established Soil Health Hub will be to research and recruit additional incentive funding sources for producers.

The Hub can also assist and support other entities across the state in submitting soil health grant and program applications. The objective is to get the vast majority of the money to producers to encourage soil health practice adoption. The goal of recruiting \$50,000,000 of soil health incentive money and getting 90% of it directly to the producers is big but doable, as there are a number of sources to draw from. The remaining 10% would be needed for program administration for various grants and programs across all entities who are working in the soil health space.

Grants

There are many soil health grant opportunities worth hundreds of millions of dollars available today. The Hub will be a coordinating body and will both write grants and coordinate and assist in writing with other entities. Some of the larger possibilities are:

- Conservation Innovation Grants (CIG) are a USDA Farm Bill provision that directs \$25 million for on-farm trials, including soil health demonstration trials.
- Regional Conservation Partnership Program (RCPP) promotes coordination of NRCS conservation activities with partners that offer value-added contributions to expand the collective ability to address on-farm, watershed, and regional natural resource concerns.
- 319 Grants are federal grants for nonpoint source water pollution mitigation projects. More than \$150 million per year have been awarded over the last 30 years.
- Nebraska Environmental Trust (NET) was established in 1992 to conserve, enhance, and restore the natural environments of Nebraska and has awarded more than \$300 million in grants. Soil health practices directly address three of the five funding categories, and well-written and coordinated grants administered by the Hub should have an excellent chance of being funded.
- Sustainable Agriculture Research and Education (SARE) grants. Since 1988, SARE has invested \$6.1 million and funded 1,670 projects in Nebraska to advance agricultural innovation promoting profitability, steward-ship of the land, air, and water, and quality of life for farmers, ranchers, and their communities. We believe that with assistance and encouragement from the Hub, Nebraska farmers and ranchers could get even more projects funded.
- Private foundations supportive of conservation projects.
- The Water Sustainability Fund is a source of financial support to help local project sponsors achieve the goals set out in Neb. Rev. Stat. § 2-1506 and is administered by the Nebraska Natural Resources Commission.

Environmental Incentive Programs

Trillions of dollars have been pledged by corporations who are serious about reducing their carbon footprint (see Appendix E). One of the most effective ways for a company to reduce its carbon footprint is to work with farmers to sequester carbon into their soils and thus offset their own emissions. Soil health practices have the potential to return the carbon dioxide in our atmosphere to the "magic number" of 350 parts per million, while feeding people, building more fertile soils, and contributing to ecosystem health.³⁰

While carbon markets have been explored in the past, new concerns have driven interest to new heights over the last five years. In response to growing public awareness of the value of soil carbon and its impact on the environ-

ment, various market-based incentive structures, or ecosystem services carbon markets are emerging to pay farmers, ranchers, and landowners for adopting soil health practices. Producers get paid when they manage their systems in a way that allows plants to capture and store more atmospheric carbon than what the system uses and generates.

There are currently 19 multinational, national, regional, and local emissions trading systems that are operating or being considered around the world.

Four of them have the most promise for Nebraska producers:

- 1. *Nori:* Launched in 2019, Nori's goal is to create a new way for anyone in the world to pay to remove excess carbon dioxide from the atmosphere. The company does so by connecting buyers and suppliers in the world's first carbon removal marketplace. The first methodology on Nori's platform is regenerative agriculture and soil health. Nori has teamed up with Granular, a Coreteva Agriscience Company to reach deep into the production agriculture sector.
- 2. Indigo Carbon: Indigo Ag launched The Terraton Initiative in 2019. This is an effort to use agricultural soil to sequester 1 trillion tons (1 terraton) of carbon dioxide. The plan aims to pay farmers in this program \$15 to \$20 per ton of carbon that they sequester using practices like diverse crop rotation, input reduction, no-till, cover crops, and managed grazing. Payments could tally an estimated

\$15 to \$45 per acre. Initial interest in this program has exceeded 17 million acres in the first 6 months.

- 3. Bayer Carbon Initiative: In 2020, Bayer started rewarding farmers in Brazil and the U.S. for generating carbon credits by adopting climate-smart practices—such as no-till farming and the use of cover crops—designed to help agriculture reduce its carbon footprint. Bayer recognizes the pivotal role growers and their land can play in helping to create lasting, positive environmental impacts. Incentivizing farmers to embrace no-till, precision nitrogen use, or cover crops helps sequester carbon into the soil, reduce fossil fuel usage, and reduce greenhouse gases. Farmers participating in the Bayer Carbon Initiative will have the opportunity to be rewarded for their best farm management practices and other sustainability efforts.
- *Nutrien:* Nutrien, the world's largest provider of crop inputs and services, is also entering the carbon market. 4. The ag retail king is rolling out a pilot program targeting 100,000 acres in 2021 to encourage growers to sell environmental credits they accumulate through using "climate-friendly" products and services. Nutrien expects the program could boost a farmer's income by \$50 per acre. That pencils out to \$20 coming from carbon credits while \$30 stems from productivity and yield gains.
- 5. *Ecosystem Service Market Consortium (ESMC):* The consortium is made up of more than 40 major agribusinesses and agricultural trade associations and the Foundation for Food and Agriculture Research (FFAR). \$20.6 million is being invested for both research and development of environmental markets for farmers, and the ESMC should be on-line for farmer participation sometime in 2022.

Corporate Partnerships

In addition to large corporations investing in soil health through Environmental Incentive Programs, there are additional opportunities for direct funding to producers through corporate partnerships. Examples of programs that are currently underway include:

• In October 2020, the Upper Big Blue and Central Platte NRDs announced that they were partnering with Nebraska NRCS and The Nature Conservancy on a soil health initiative called Resilient Futures for Nebraska Soil. The goal of the program is to improve soil health in the Central Platte Valley on 100,000 acres of

30 Goal 4: Recruit \$50,000,000 in Additional Soil Health Funding and Incentives

emerging to pay

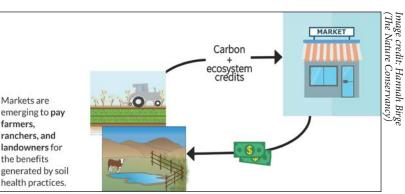




Image credit: Nori Carbon Removal Marketplace

farmers. ranchers, and landowners for the benefits generated by soil health practices.

Nebraska cropland over the next five years. The funding will provide \$4.4 million for technical and financial assistance for producers who have the option of receiving assistance to implement cover cropping, reduced tillage, and diversified crop rotations. Payments will vary from \$15 to \$40 per acre depending on the type of soil health practice implemented. An exciting component of this partnership is the access it will provide to the newly created Ecosystem Services Market Consortium. This carbon marketplace will connect companies looking to shrink their carbon footprint with producers who are implementing soil health practices that capture carbon. Payments in this project will not be tied to carbon storage measurement but will be guaranteed by acre. This will give producers a low-risk way to explore carbon marketplaces. Participating companies will include Cargill, Target, and McDonald's.

- In 2020, Practical Farmers of Iowa partnered with Cargill and Pepsico to pay Iowa farmers \$40 per acre to give low carbon corn farming a try.
- A similar program with ADM and Unilever will pay qualified Iowa farmers \$40 per acre to implement a sustainable soybean program.
- No-till on the Plains and Country Crock[®] launched a three-year program to support farmers with soil health education and cost-share to plant cover crops to improve soil health on fields covering 13,000 acres in the first year alone in eastern Kansas and western Missouri on soybean fields that have not been previously planted with a cover crop.
- The Midwest Row Crop Collaborative consists of companies such as Kellogg's, Walmart, McDonalds, PepsiCo, The Nature Conservancy, and others. Their mission is to test and demonstrate solutions for removing barriers to the adoption of good farming practices that can viably benefit the environment, using science-based approaches for system change. HSTF members have met with Collaborative representatives, and they would be very interested in working with and funding projects for Nebraska producers who want to increase their soil health practices. The Collaborative also indicated that having a statewide coordinating body like the Nebraska State Soil Health Hub would be a great benefit to attracting corporate investment into soil health programs in the state.
- The Soil Health Partnership is a joint effort of National Corn Growers, Bayer, The Nature Conservancy, National Wheat Foundation, and the Environmental Defense Fund. This partnership funds and supports soil health at the field level by providing education, testing, and financial support directly to farmers in the program. A number of Nebraska farmers are already a part of this program and that number could be expanded.



• General Mills has publicly committed to advancing regenerative agriculture practices on 1,000,000 acres by 2030. To that end, they have invested \$5.5 million and launched pilot programs in North Dakota, Kansas, and Michigan to provide farmers with tools, training, and testing to advance soil health practices on their farms.

The HSTF believes that these corporately funded partnerships will continue to grow and will provide significant amounts of funding for Nebraska producers to adopt and implement soil health practices.

Programs and Provisions from the 2018 Farm Bill

Title II of the 2018 Farm Bill provides assistance to agricultural producers and landowners to adopt conservation activities on agricultural and forest lands to protect and improve water quality and quantity, soil health, wildlife habitat, and air quality. A number of programs exist to incentivize soil health for Nebraska producers including CRP, CSP, and EQIP. While there will be billions of dollars invested in these programs, applying for them and implementing them can sometimes be difficult. The Hub and the PLC can assist producers to navigate these programs and make the best decisions for their operations. (See Appendix F for additional Provisions of the Federal Agriculture Improvement Act of 2018.)

Goal 5: Establish Nebraska Soil Health Measurements and Benchmarks *Rationale*

From the inception of the Healthy Soils Task Force, we identified a lack of widely accepted and consistent soil health measurements. Consequently, there is no benchmark for the current state of soil health in Nebraska. In order to communicate the status of our soil health and the actions we are taking to improve it, we need to measure the continuous improvement of a soil's health by tracking change and documenting the management system at the field level.

The HSTF is recommending the formation of a Soil Health Measurements and Benchmarks (SHMB) committee that will be tasked with establishing a standard set of soil health measurements for Nebraska and determining the current benchmark levels of soil health in our state.

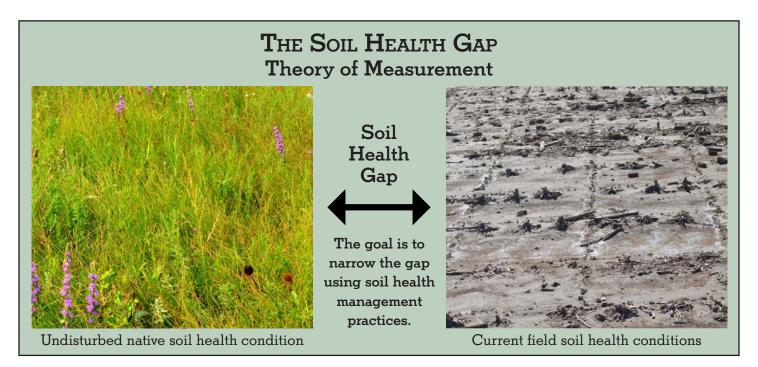
Prescribing specific remedies and tracking success is difficult due to the different natural conditions and the levels of adoption and intensity of current management. It is also often difficult how to determine the most effective management changes. The HSTF supports further efforts to calibrate soil health monitoring allowing the documentation of change to be publicized and recognizing how changes in management improve soil health.

Objectives

There are three major objectives for this goal:

1. *To establish standardized soil health measurements and protocols for Nebraska.* To accomplish this objective, the SHMB committee will evaluate existing tools and protocols in use or in development and determine which ones are most effective and appropriate for Nebraska. These examples include but are not limited to:

a. Current soil health measurement standards that are currently being used by NRCS, UNL, and the NRDs. b. The Soil Health Gap theory, as developed by Bijesh Maharjan, UNL Soil Scientist. The Soil Health Gap is defined as the difference between soil health in an undisturbed native soil and current soil health in a cropland in a given agroecosystem. This system allows for each field to be compared to its natural best and not the best soils in other geographic or ecological regions.





Dr. Bijesh Maharjan, UNL Panhandle Research and Extension Center, is the author of the Soil Health Gap Theory.

c. The North American Project to Evaluate Soil Health Measurements, which is the result of a \$9.4 million grant from the Foundation for Food and Agriculture Research to the Soil Health Institute, the Soil Health Partnership, and The Nature Conservancy. The project convened a "blue ribbon panel" of experts from the USDA, several universities, and the private sector to develop consensus on how 30 different soil health indicators should be measured.³¹

d. Resources and standards developed and used by the NRCS National Soil Survey Center.

e. Tests and measurements being used by soil labs in Nebraska, including the Haney test and the PLFA test. f. Soil health evaluation tools like Land O'Lakes Truterra, COMET Farm, Cornell CASH test, and the Indigo Ag Insight Tool.



Cornell Comprehensive Assessment of Soil Health (CASH)

2. Establish a soil health benchmark for Nebraska.

a. Quantify the acres of adoption and resultant successful improvement in natural resources.

b. Develop a benchmark map of soil health in Nebraska with maps of the critical soil properties.

c. Conduct county-level Natural Resources Management Surveys which involve remote sensing tools. A timeline will be developed for periodic assessments by region.

3. Develop a suite of Nebraska Soil Health Management Monitoring Tools that bring together the best and most practical key performance indicators of a soil to measure the effectiveness of the management system being used.

a. Identify ways to develop and implement rapid assessment tools for land managers to use to identify and monitor their soil's health.

b. Develop a protocol to monitor the adoption of management techniques that improve the health of Nebraska's Soils.

c. Evaluate and adopt a land management assessment tool for Nebraska that incorporates public and private sector efforts, such as the Saving Tomorrow's Agriculture Resources (S.T.A.R.) assessment tool³² that is being used by other nearby states. Using a tool like S.T.A.R. as a starting point is effective and reduces reinventing procedures.

d. Utilize the Regional Proving Grounds to develop Ecological Site Description Reference Sites that will function as "field validation" to determine what changes are possible and how to achieve them. These will allow site-specific soil health gaps to be determined.

e. Develop a Nebraska Rapid Assessment of Soil Health digital tool that will supplement a management questionnaire. Visual sensing of soil color has shown promise as a rapid assessment tool elsewhere in the US.

OUTCOMES AND EVALUATION

If the preceding five goals are accomplished, the HSTF believes that Nebraska will be the national leader in soil health awareness and adoption, and we will become a model for other states to follow. To judge the effectiveness and success of this Initiative, we suggest the following outcomes as a way to evaluate success. It is beyond the scope of the HSTF to establish specific metric goals since one of our recommendations is to establish the appropriate benchmarks and indicators. Our long term goal is to decrease the soil health gap in soils with significant separation between the reasonably achievable soil condition and the present condition. We want all Nebraska soil resources to be managed and maintained at the highest level. An indirect result will be reduced leaking of contaminants to the groundwater and improved surface water quality.

Measurable outcomes are defined by the five specific goals outlined in the Initiative. Our vision is that by 2025, the Nebraska State Soil Health Hub should be functioning and working with an active network of Regional Proving Grounds and the Producer Learning Community. One or more Nebraska higher education entities should take on the challenge to create an academic path to producing future leaders and practitioners in soil health areas. Metrics and benchmarks will be developed and agreed upon by the agricultural community, and periodic statewide reports on the current status of Nebraska soils will be published.

Implementation Plan

Unfortunately, action plans can be developed, placed on a shelf, and never acted upon. We feel the best approach is to have the implementation process be driven by those who are passionate, dedicated, and invested to see healthy soil management practices adopted throughout the state. Former Task Force members are encouraged to lead, participate, and share from their 18 months of work.

We recommend the following implementation plan:

Goal #1 "Establish the Nebraska State Soil Health Hub with Regional Proving Grounds" is a critical step in driving this initiative forward.

The following have been identified as potentially needed steps to form the Hub but they can be modified as deemed necessary and to best meet the goal:

- A Nebraska Soil Health Hub Formation Summit meeting for all interested parties should be scheduled, advertised, and held in the first quarter of 2021.
- At the Summit meeting, a Hub Implementation Team will be formed that includes an emphasis on producers and representation from NRCS, UNL, NRDs, former Task Force members as well as representation from a cross-section of other soil health stakeholders. Ex officio representatives could be invited from the NDA, and the Chair of the Agricultural Committee or their designee, and the Chair of the Natural Resources Committee or their designee. The team can solicit input and expertise from other individuals and resources as needed.
- Identify an existing legal entity to serve as a pass-through administrator for the Nebraska Healthy Soils Initiative until a Hub legal entity can be formed. This entity would receive and disburse funds as directed by the implementation team.
- Initial funding partners will be sought to launch the Hub implementation process.
- Hire a Temporary Implementation Director for a term of no more than 12 months.
- Implementation team begins initial planning for the Hub.
- Fundraising campaign led by Implementation Director to permanently fund the Hub.
- Implementation team appoints willing stakeholders to serve on the initial Hub Board of Directors that would include producers as well as NRCS, UNL, and NRDs.
- An organizational meeting of the Board of Directors is held and officers are selected. The Implementation Team is phased out.

34 Outcomes and Evaluation/Implementation Plan

- Board finalizes by-laws and files for 501(c)(3) tax-exempt status
- Staff positions are identified, job descriptions are written, and advertising/ recruitment begins for inaugural Executive Director/Initiative Coordinator.
- Advisory Committee is identified and meets with the Board.
- Hire Executive Director/Initiative Coordinator.

Goal #2 "Producer Learning Communities" working group focused on precision agriculture, economics, and natural resource conservation should be launched by UNL, NRCS, NRDs, and other interested and qualified parties

Goal #3 "Developing the Next Generation of Soil Health Practitioners" working group should be launched by a group led by UNL, NRCS, NRDS, other educational representatives along with interested and qualified individuals who have a passion for education and development.

Goal# 4 "Additional Soil Health Funding" needs to be driven by the Hub so likely will not be worked on until the Hub is formed and active.

Goal #5 "Establish Nebraska Soil Health Measurements and Benchmarks" should be initiated by a technical committee composed of representatives from NRCS, UNL, NRDs. Other interested and qualified parties are invited to participate in the process.

Central point of contact Education and awareness **SOIL HEALTH HUB** Program development COMMUNICATE · COORDINATE · COLLABORATE Interface with producers



Appendix A: Existing Soil Health Work in Nebraska

University of Nebraska Institute of Agriculture and Natural Resources

- The Daugherty Water for Food Global Institute programs
- Nebraska Extension programs
- Agricultural Research Division research
- CASNR academic programs
 - > Center for Resilience in Working Agricultural Landscapes
 - > Agronomy/Horticulture research into cover crops and soil health
 - > The School of Natural Resources
 - Biological Systems Engineering
 - Agricultural Economics
 - Animal Science
 - > Center for Grasslands Study
- Specific Activities and Events
 - > ENREC Midwest Soil Health Clinic
 - > ENREC Soil Health-Cover Crop Conference
 - Cover crop tailgates
 - > Cattle and cover crops research by Mary Drewnoski
 - > Paul Jasa and the Rogers Farm no-till and cover crop research
 - > Water & Soil Resource Management Team
 - > The Soil Health Nexus North Central Region
 - > Various webinars, videos, conferences, workshops, clinics, and field days
 - > Cropwatch Website soil health information depository
 - Nebraska On-Farm Research Network
 - > Cornhusker Economics -soil health-related articles
 - > Soil Health Demonstration Farms and Ranch Initiatives
 - > NebGuides
 - > USDA/NIFA Grants on biochar and alternative management strategies on cover crops

Natural Resources Conservation Service

- National and State Soil Health Divisions and Staff
- 17 Soil Health Demonstration Projects located across the state
- Rainfall simulators, soil tunnels, and earthworm tunnel kits
- Soil Profile Cards for outreach to kids
- Soil monoliths of working lands
- Soil Health Test Bucket for educators
- Nebraska NRCS Soil Health Assessment Protocol
- Unlock the Secrets in the Soil campaign and infographics
- The Science of Soil Health video series
- Profiles in Soil Health video series
- Mighty Mini Microbe educational campaign
- "Keep the Stubble" No Tillage November campaign
- NRCS Plant Materials Program
- Soil Health Fact Sheets

36 Appendix A: Existing Soil Health Work in Nebraska

Nebraska Natural Resources Districts

- Soil health programs and projects such as Project GROW, Project SENSE, etc.
- Groundwater quality and quantity projects
- Cover crop cost share in some areas
- Resilient Futures for Nebraska soil health initiative

Non Governmental Organizations

- Soil Health Partnership
- Nebraska Corn Board
- National Association of Conservation Districts Soil Health Champions Network
- The Nature Conservancy soil health projects
- Pheasants Forever and Ducks Unlimited soil health programs
- Soil and Water Conservation Society chapter and programs
- Midwest Cover Crop Council
- Howard G. Buffett Foundation soil health promotions
- Nebraska Environmental Trust soil health projects
- Sustainable Agriculture Research and Education (SARE) grants for farmers working in soil health

Agribusiness

- Soil health related programs from companies such as Ward Labs, Arrow Seed, Green Cover Seed
- Soil health programs and education from various cooperatives across the state
- Truterra by Land O'Lakes and various Nebraska co-ops

Appendix B: Input Session Participants

Throughout October-November 2020, 25 Input-Listening Sessions involving 31 groups were completed. (Note, some sessions included overlapping groups.) The COVID-19 pandemic restricted us to holding virtual sessions.

The participants were identified as organizations that directly tied to the areas of LB 243 and who had an interest in the work of the HSTF. The groups were asked to provide feedback on four areas: the goals, the action steps, any gaps, and the slogan.

Their feedback and themes guided many areas of the Task Force Report including: economics (mentioned as a priority in every session), impact of livestock, coordination of state soil health activities, identifying the key soil health indicators, having a "go-to" site for soil health and leveraging funding private and grant money on a big-ger-scale, and adapting incentives to support the heightened risk in the change of production systems, among other invaluable points.

Cargill	Center for Rural Affairs	Farm Credit Services
General Mills	Midwest Row Crop Collaborative	Nebraska and National Izaak Walton League
Nebraska Bankers Association	Nebraska Cattlemen Association	Nebraska Corn Board
Nebraska EPA	Nebraska Farm Bureau	Nebraska Farmers Union
Nebraska Game and Parks Commission	Nebraska Grazing Land Coalition	Nebraska NRCS
Nebraska Association of Resources Districts	Nebraska Natural Resources Commission	Nebraska Natural Resource Districts
Nebraska Regenerative and Common Ground	Nebraska Soybean Board	Nebraska Sustainable Agriculture Society
Nebraska Wheat Board	The Nature's Conservancy	Nebraska Dept. of Environment and Energy
UNL Water and the Daugherty Institute	UNL Ag. Economics	UNL Agronomy and Horticulture Dept.
UNL Extension	UNL Precision Ag., Wildlife and Conservation	The Sandhills Task Force
Nebraska Cooperative Council		

Appendix C:

Cover Crop Economics: Opportunities to Improve Your Bottom Line in Row Crops

Table graphics sourced from: https://www.sare.org/wp-content/uploads/Cover-Crop-Economics.pdf

TABLE 4. Impact of cover crops on costs, returns and net profit for corn following one, three and five years of cover crop use and with various management scenarios

BUDGET ITEM	YEARS	OF COVER CROP	PPING
All figures are per acre	One	Three	Five
Estimated input savings when using cover crops	··· ·· ·· ·· ·· ··		
Fertilizer ¹	\$0	\$14.10	\$21.90
Weed control ²	\$0-\$15	\$10 <mark>-</mark> \$25	\$10-\$25
Erosion repair ³	\$2-\$4	\$2-\$4	\$2-\$4
Subtotal	\$2–\$19	\$26.10-\$43.10	\$33.90-\$50.90
a. Savings on inputs (the low end of the subtotal range from above)	\$2	\$26.10	\$33.90
b. Income from extra yield in normal weather year (survey data)⁴	\$3.64	\$12.32	\$21
c. Cost of seed and seeding (survey data) ^s	\$37	\$37	\$37
Net return in a normal weather year (a + b - c)	-\$31.36	\$1.42	\$17.90
Adjusted net return	-\$4.36	\$28.42	\$44.90
Special situations where cover crops can pay off faster I. When facing severe herbicide-resistant weeds ⁶	\$27	\$27	\$27
II. Potential grazing income ⁷	\$49.23	\$49.23	\$49.23
Adjusted net return	\$17.87	\$50.65	\$67.13
III. Compaction addressed by cover crops ⁸	\$15.30	\$15.30	\$15.30
Adjusted net return	-\$16.06	\$16.72	\$33.20
IV. Assisting the conversion to no-till from conventional ⁹	\$23.96	\$23.96	\$23.96
Adjusted net return	-\$7.40	\$25.38	\$41.86
V. Income from extra yield in a drought year (survey data) ¹⁰	\$58.70	\$75.73	\$92.55
Adjusted net return	\$27.34	\$77.15	\$110.45
VI. Extra fertilizer savings from improved fertility ¹¹	\$15.20	\$15.20	\$15.20
Adjusted net return	-\$16.16	\$16.62	\$33.10
	-\$16.16 \$50	\$16.62 \$50	\$33.10 \$50

¹ Assumes no fertilizer savings in year one, then a savings of 15 pounds of nitrogen per acre in year three and 30 pounds per acre in year five, at \$0.38 per pound. Also assumes a phosphorus saving of 20 pounds per acre in year three and 25 pounds per acre in year five, at \$0.42 per pound.

- ² The first year assumes a reduction of one herbicide pass if sufficient cover crop biomass is achieved. Savings are higher in later years due to reducing by two passes or by using lessexpensive herbicide products.
- ³ Based on the cost of machinery operations and labor to repair gullies and clean ditches (assumes average cost, but fields will vary).
- 4 Assumes a corn price of \$3.50 per bushel and a 200-bushel yield times the percent yield increases shown in Table 2.
- ⁵ Costs for seed, seeding and termination can vary from a low of about \$10 to over \$50 per acre; most farms estimated to be \$25–\$40 per acre.
- ⁶ In a field with a severe herbicide-resistant weed infestation, this figure assumes that a thick-biomass cover crop will reduce herbicide and labor costs and will reduce dockage for weed seed at harvest.
- ⁷ Assumes that grazing a cover crop (cereal rye in this example) results in a reduction of 1,093 pounds of hay fed per acre of cover crops. This is based on 1,500 pounds per acre of dry matter generated by rye, then reduced effective use of the rye by 50% due to hoof action and selective grazing. Assumes average feedlot waste of 22% for hay fed (88% dry matter). The hay is valued at \$80 per ton. Additional savings of approximately \$5.50 per acre generated due to lower labor, fuel and machinery depreciation from reduced hay fed. Assumes grazer already has water access for their grazing area and an electric fencing system.
- ⁸ This is based on a University of Minnesota machinery cost estimate for subsoiling at \$15.30 per acre (2017 data used for machinery costs).
- ⁹ No-till savings versus conventional: No fall chisel plow (\$11.22 per acre) and savings on two field cultivator passes in the spring (2 x \$6.37 per acre).
- ¹⁰ Assumes a corn price in drought of \$6.89 per bushel and reduced base yield of 142 bushels per acre x percent yield increase for drought. Numbers are based on actual national average corn yield for 2012 and national average corn price in the 2012–13 marketing year (USDA-NASS).
- 1 Assumes using legumes as a cover crop and that overall improved soil health allow nitrogen to be cut by an extra 40 pounds per acre over basic fertilizer savings.
- ¹² The basic NRCS EQIP rate in the majority of Corn Belt states starts at \$50 per acre or higher; some states have lower rates.

Appendix C: Cover Crop Economics: Opportunities to Improve Your Bottom Line in Row Crops 39

TABLE 5. Impact of cover crops on costs, returns and net profit for soybeans following one, three, and five years of cover crop use and with various management scenarios

BUDGET ITEM	YEARS OF COVER CROPPING					
All figures are per acre	One	Three	Five			
Estimated input savings when using cover crops						
Fertilizer ¹	\$0	\$6.30	\$8.40			
Weed control ²	\$0-\$15	\$10-\$25	\$10-\$25			
Erosion repair ³	\$2-\$4	\$2-\$4	\$2-\$4			
Subtotal	\$2-\$19	\$18.30-\$35.30	\$20.40-\$37.40			
a. Savings on inputs (the low end of the range from above)	\$2	\$18.30	\$20.40			
b. Income from extra yield in normal weather year (survey data) ⁴	\$11.45	\$19.12	\$26.78			
c. Cost of seed and seeding (survey data) ^s	\$37	\$37	\$37			
Net return in a normal weather year (a + b - c)	-\$23.55	\$0.42	\$10.18			
Special situations where cover crops can pay off faster						
I. When facing severe herbicide-resistant weeds ⁶	\$27	\$27	\$27			
Adjusted net return	\$3.45	\$27.42	\$37.18			
II. Potential grazing income ⁷	\$49.23	\$49.23	\$49.23			
Adjusted net return	\$25.68	\$49.65	\$59.41			
III. Compaction addressed by cover crops ⁸	\$15.30	\$15.30	\$15.30			
Adjusted net return	-\$8.25	\$15.72	\$25.48			
IV. Assisting the conversion to no-till from conventional ⁹	\$23.96	\$ <mark>23.96</mark>	\$23.96			
Adjusted net return	\$0.41	\$24.38	\$34.14			
V. Income from extra yield in a drought year (survey data) ¹⁰	\$65.24	\$69.80	\$74.36			
Adjusted net return	\$41.69	\$70.22	\$84.54			
VI. Extra fertilizer savings from improved fertility ¹¹	\$7	\$7	\$7			
Adjusted net return	-\$16.55	\$7.42	\$17.18			
VII. Federal or state incentive payments received ¹²	\$50	\$50	\$50			
Adjusted net return	\$26.45	\$50.42	\$60.18			

Assumes no fertilizer savings in year one, then a savings of 15 pounds of phosphorus per acre in year three and 20 pounds per acre in year five, at \$0.42 per pound.

² The first year assumes either no herbicide savings or a possible saving of \$15 per acre by avoiding a fall herbicide pass (\$7.50 per acre for the chemical and \$7.50 per acre for ap-

plication). The third and fifth years assume using a less expensive residual chemistry that costs \$10 per acre, with the possibility of saving \$15 per acre in the fall.

³ Based on the cost of machinery operations and labor to repair gullies and clean ditches (assumes average cost, but fields will vary).

4 Assumes a soybean price of \$9 per bushel and a 60-bushel yield times the percent yield increases shown in Table 2.

5 Costs for seed, seeding and termination can vary from a low of about \$10 to over \$50 per acre; most farms estimated to be \$25-\$40 per acre.

⁶ In a field with a severe herbicide-resistant weed infestation, this figure assumes that a thick-biomass cover crop will reduce herbicide and labor costs and will reduce dockage for weed seed at harvest.

⁷ Assumes that grazing a cover crop (cereal rye in this example) results in a reduction of 1,093 pounds of hay fed per acre of cover crops. This is based on 1,500 pounds per acre of dry matter generated by rye, then reduced effective use of the rye by 50% due to hoof action and selective grazing. Assumes average feedlot waste of 22% for hay fed (88% dry matter). The hay is valued at \$80 per ton. Additional savings of approximately \$5.50 per acre generated due to lower labor, fuel and machinery depreciation from reduced hay fed. Assumes grazer already has water access for their grazing area and an electric fencing system.

⁸ This is based on a University of Minnesota machinery cost estimate for subsoiling at \$15.30 per acre (2017 data used for machinery costs).

9 No-till savings versus conventional: No fall chisel plow (\$11.22 per acre) and savings on two field cultivator passes in the spring (2 x \$6.37 per acre).

¹⁰ Assumes a soybean price in drought of \$14.40 per bushel and reduced yield of 39.6 bushels per acre x percent yield increase for drought. Numbers are based on actual national average soybean yield for 2012 and national average price in the 2012-13 marketing year (USDA-NASS).

¹¹ Assumes that overall improved soil health allows an additional reduction in phosphorus of 10 pounds per acre (\$0.42 per pound) and 10 pounds per acre of potassium (\$0.28 per pound) over basic fertilizer savings.

¹² The basic NRCS EQIP rate in the majority of Corn Belt states starts at \$50 per acre or higher; some states have lower rates.

Appendix D- Survey and Poll of NE Producers at State Soil Health Workshops, Spring 2020

Slido Poll and Survey Results of Producers and Agriculture-related roles (127) at State Soil Health Conferences— Mead, Hickman and Broken Bow, March 2020.

The producers identified soil erosion and increasing water infiltration as the top priorities/incentives (4.7 average). The top challenges were the lack of window to plant cover crops after harvest and the ability to integrate livestock (4.2 and 3.7 average, respectively). The top factor to reduce the rate of N, P and K was the soil test and previous "N" credits (4.5 average). Note, the high average was listed.

<u>Occupation</u>		Hickm	nan (n=70)	Broken Bow (n=14)	Mead (n=43)
Farmer/Producer			79%	71%	58%
Landowner (Not a Farmer)			9%	0%	7%
Crop Consultant/Adviser			7%	0%	19%
NRCS/UNL/Government			3%	21%	9%
Other			3%	7%	7%
Number of crop acres that you directly manage or i PRODUCERS ONLY	influence	Hickm	nan (n=69)	Broken Bow (n=13)	Mead (n=37)
zero acres			4%	23%	14%
1 - 199 acres			14%	15%	24%
200 - 999 acres			32%	15%	27%
1000 - 3,999 acres			41%	31%	19%
4,000 & greater total crop acres			9%	15%	16%
List the number of total acres that you advise." A zero acres	DVISOR ONLY		nan (n=30) 27%	Broken Bow (n=8) 38%	Mead (n=22) 14%
1 - 9,999 crop acres			60%	50%	36%
10,000 - 99,999 crop acres			13%	13%	32%
100,000 - 999,999 total crop acres			0%	0%	14%
1,000,000 total crop acres or more			0%	0%	5%
			Hickmar	n Broken Bow	Mead
Utilize livestock in their operation			59% (n=7	0) 83% (n=13)	45% (n=40)
Total acres that you advise that are seeding content health and/or livestock ADVISOR ONLY	over crops for	r soil	Avg. Per Advisor (n=18) 950	$\Delta v \sigma P e r$	Avg. Per Advisor (n=29) 1333
			Avg. per	· Avg. per	Avg. per
The worker of environments are that I reputing	de la contra de Car	2			the second s

The number of cover crop acres that I routinely plant is ____? --

PRODUCER ONLY

producer

(n=11)

54

producer

(n=29)

231

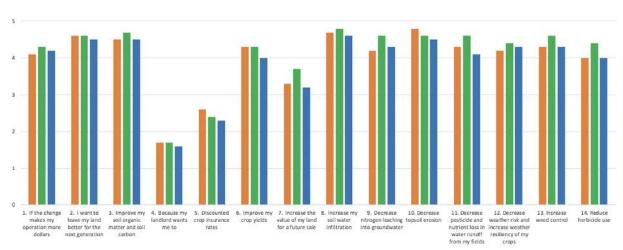
producer

(n=58)

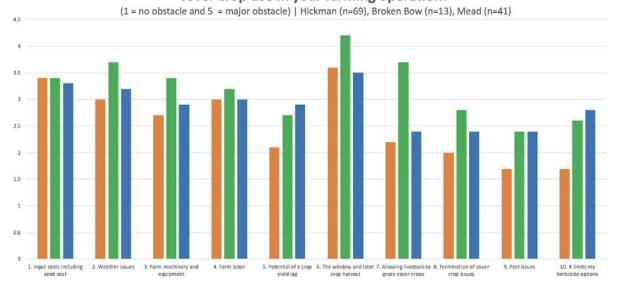
209

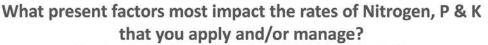
What incentives most drive you in making changes to improve soil health?

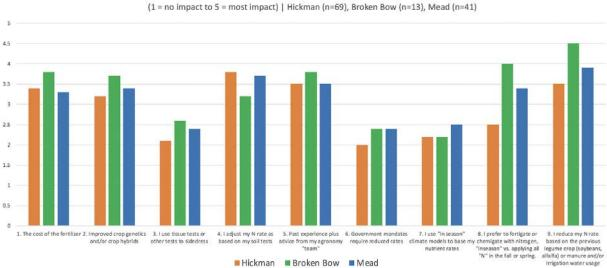
(1: No value as incentive; 5 : High value as incentive) | Hickman (n=69), Broken Bow (n=13), Mead (n=41)



As a Tenant or Landowner, rate the most pressing obstacles to increase cover crop use in your farming operation?





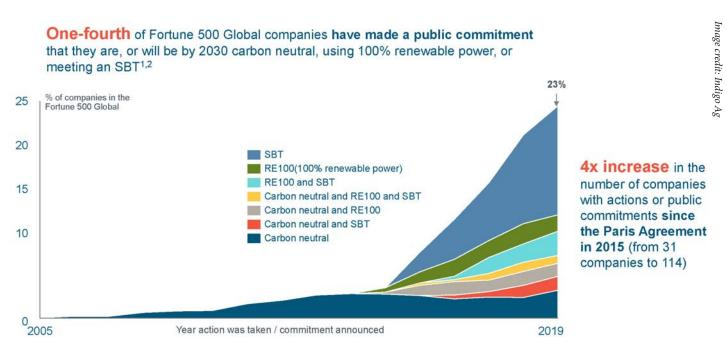


42 Appendix D- Survey and Poll of NE Producers at State Soil Health Workshops, Spring 2020

Appendix E: Corporate Pledge List Towards Carbon Offsets

These are just a few examples of corporations who have made Carbon Pledges:

- Microsoft: Be carbon negative by 2030; by 2050, remove all the carbon the company has ever emitted.
- Amazon: Reach net carbon neutrality by 2040. Jeff Bezos commits \$10 billion to a climate change fund.
- Apple: Committed to making its products and supply chain carbon neutral by 2030.
- Delta: Commits \$1 billion to become the first carbon neutral airline.
- Jet Blue: Offset all carbon dioxide emissions from all domestic flights starting July 2020.
- Lyft: Make all rides carbon neutral.
- Lundin Petroleum: Be carbon neutral by 2030.
- British Petroleum: Zero out all its carbon emissions by 2050.
- Shell Oil: reduce the Net Carbon Footprint of its energy products by 20% by 2035 and 50% by 2050.
- Verizon: Pledged to be carbon neutral by 2035.
- Walmart: Zero emissions by 2040 and protect, manage or restore at least 50 million acres of land and one million square miles of ocean by 2030.
- Best Buy: Reduce carbon emissions in our operations by 75% (over 2009 baseline); carbon neutral by 2050.



Appendix F: Provisions of the Federal Agriculture Improvement Act of 2018, Public Law 115-334

Title II of the 2018 Farm Bill provides assistance to agricultural producers and landowners to adopt conservation activities on agricultural and forest lands to protect and improve water quality and quantity, soil health, wildlife habitat, and air quality. Funding may be increased roughly 2% per year through 2023 and a number of programs exist to incentivize soil health for Nebraska producers. CRP, CSP, and EQUIP are all potential programs that Nebraska producers could qualify for.

Conservation Reserve Program (CRP)—Continues funding for payments to producers who maintain cropland, marginal pasture, or grassland in grass or tree cover for 10-15 years. The overall acreage cap is gradually increased from 24 million acres to 27 million acres in FY2023. Within the overall cap for FY2023, goals are established of 8.6 million acres for continuous signup and 2 million acres for grasslands. Land that was in CRP under a 15-year contract that expired in 2017 or 2018 is eligible for enrollment. A general signup is required each year. After each general signup, a ranking of grassland contract offers for enrollment is also required (grassland contract offers are accepted continuously).

The 2018 Act requires, to the maximum extent practicable, that 60 percent of acres available for CRP enrollment each year be allocated across States based on historical State enrollment rates. At least 40 percent of continuous enrollment is to be in water quality practices under the Clean Lakes, Estuaries, and Rivers (CLEAR) initiative to the maximum extent practicable. Expiring CRP contracts enrolled under CLEAR or other related water quality practices may also be enrolled in contracts of up to 30 years under a new CLEAR 30 Pilot Program. The Conservation Reserve Enhancement Program (CREP), which has been implemented administratively by USDA, is required by statute under the 2018 Act, which also includes a definition of eligible partner to include both state and nongovernmental partners.

The 2018 Act also sets upper limits on the county average soil rental rates used to set field-specific maximum annual payment rates and sets even tighter restrictions on maximum payment rates for re-enrollments. Incentive payments for continuous signup contracts continue; a payment of 32.5 percent of the first annual payment is required. \$12 million is provided for a forest management incentive. Opportunities for routine harvesting, grazing, and other commercial activities on CRP land are expanded (with a reduction in annual payment).

The Soil Health and Income Protection Pilot Program (SHIPP) provides payments for farmers who establish grass cover on less productive cropland for a period of 3-5 years. The CRP Farmable Wetlands Program (FWP) is extended through 2023. The Transition Incentives Program (TIP), which supports the transition of land under expiring CRP contracts from contract holders to beginning or socially disadvantaged farmers, is continued with \$50 million in funding. Under the 2018 Act, land can be transitioned from any contract holder (not just retired or retiring farmers).

Conservation Stewardship Program (CSP)—Continues financial assistance to producers who meet stewardship requirements on agricultural and forest lands. Under the 2014 Farm Act, CSP could enroll as many as 10 million new acres each year, at an average cost of \$18 per acre. The 2018 Farm Act replaces the acreage cap with a funding cap and provides mandatory funding of \$700 million for FY2019, \$725 million for FY2020, \$750 million for FY2021, \$800 million for FY2022, and \$1 billion for FY2023. CSP funding was \$1.32 billion in FY2018 (estimated) and, had the 2014 Act provision been extended, was projected to be roughly \$1.75 billion per year, on average, for FY2019-FY2023 according to the Congressional Budget Office (CBO). CSP contracts will no longer be eligible for a one-time automatic renewal. Producers seeking contract renewals will be required to compete with others seeking new or renewed contracts. Cover crop payments are increased, and supplemental payments are authorized for advanced grazing management, as are payments for the development of comprehensive conservation plans. A new Grassland Conservation Initiative is established within the CSP to assist producers in protecting grasslands for grazing and wildlife.

Environmental Quality Incentives Program (EQIP)—Continues financial assistance to producers to install and maintain conservation practices on eligible agricultural and forest land. The 2018 Act mandates funding of \$1.75

billion in FY2019, \$1.75 billion in FY2020, \$1.8 billion in FY2021, \$1.85 billion in FY2022, and \$2.025 billion in FY2023. EQIP funding was \$1.76 billion in FY2018 (estimated) and, had the 2014 Act provision been extended, was projected to be roughly \$1.75 billion per year for FY2019-FY2023, according to the CBO. The share of funding set-aside for livestock-related practices is reduced from 60 percent to 50 percent while the set-aside for wildlife habitat practices is increased from 5 percent to 10 percent.

The new legislation also: (1) provides for higher incentive payment rates (up to 90 percent of costs) for highly beneficial practices; (2) establishes Conservation Incentive Contracts that provide both annual and cost-sharing payment for 5-10 years to encourage adoption of practices with broad resource benefits (e.g., cover crops, transition to resource conserving crop rotations); (3) allows irrigation districts, irrigation association drainage districts, and acequias (a political subdivision of a State organized to manage irrigation ditches; acequias cannot impose taxes or levies) to participate in EQIP for water conservation or irrigation efficiency practices; and (4) requires \$25 million in Conservation Innovation Grant funding to be used for on-farm trials, including a soil health demonstration trial.

Endnotes

1 Based on the current NRCS definition of soil health: "The continued capacity of soil to function as a vital living ecosystem that sustains plants, animals, and humans."

2 Dr. Lal is the 2020 World Food Prize awardee for developing and mainstreaming a soil-centric approach to increasing food production that restores and conserves natural resources and mitigates climate change. https://www.worldfoodprize.org/en/laureates/2020_lal/

3 David R. Montgomery in his book, "Growing A Revolution."

4 Roesch-McNally, G.E., Arbuckle, J.G., and Tyndall, J.C. 2018. Barriers to implementing climate resilient agricultural strategies: the case of crop diversification in the U.S. Corn Belt. Global Environmental Change 48:206–215.

5 Schulte, L.A., et al 2017. Prairie strips improve biodiversity and the delivery of multiple ecosystem services from corn–soybean croplands. PNAS 114:E10851.

6 USGCRP, 2018: Impacts, Risks, and Adaptation in the United States: Fourth National Climate Assessment, Volume II [Reidmiller, D.R., C.W. Avery, D.R. Easterling, K.E. Kunkel, K.L.M. Lewis, T.K. Maycock, and B.C. Stewart (eds.)]. U.S. Global Change Research Program, Washington, DC, USA, 1515 pp. doi: 10.7930/NCA4. 2018.

- 7 http://www.fao.org/soils-2015/news/news-detail/en/c/277682/
- 8 https://www.agriculture.com/crops/soil-health/soil-health-means-better-human-health
- 9 https://www.sare.org/wp-content/uploads/Cover-Crop-Economics.pdf
- 10 https://www.forbes.com/sites/daphneewingchow/2020/06/24/earths-rapidly-degrading-soil-is-bad-news-for-human-health/#2ae576077865
- 11 https://www.farmprogress.com/cover-crops/dollars-and-sense-cover-crops
- 12 http://www.daturesearch.com/wp-content/uploads/Michael-Willis-Farm_final.pdf
- 13 https://www.sare.org/wp-content/uploads/Cover-Crop-Economics.pdf
- 14 https://farmlandinfo.org/publications/soil-health-case-studies
- 15 https://www.nature.org/content/dam/tnc/nature/en/documents/rethink-soil-executive-summary.pdf
- 16 https://www.sdsoilhealthcoalition.org/farmer-rancher-stress-survey-results/
- 17 https://www.nrcs.usda.gov/wps/portal/nrcs/main/nd/soils/health/
- 18 https://understandingag.com/
- 19 https://www.ncat.org/wp-content/uploads/2016/11/1Teague2016.pdf
- 20 https://www.sciencedaily.com/releases/2015/02/150214184521.htm
- 21 https://lib.dr.iastate.edu/cgi/viewcontent.cgi?article=1602&context=abe_eng_conf
- 22 https://www.congress.gov/bill/116th-congress/senate-bill/3894
- 23 https://nebraskacorn.gov/wp-content/uploads/2017/04/CORN-Strategic-Plan-Final2.pdf
- Prokopy L.S., et al. 2019. Adoption of agricultural conservation practices in the United States: Evidence from 35 years of quantitative literature. Journal of Soil and Water Conservation 74(5):520-534, doi:10.2489/jswc.74.5.520.
- 25 Steven Keleti, www.soil4climate.org, 2019

Andrea Basche and Morgan Wirth-Murray, Journal of Soil and Water Conservation, July 2020, 75 (4) 88A-93A; DOI: https://doi.org/10.2489/ jswc.2020.0512A)

- 27 https://www.merriam-webster.com/dictionary/proving%20ground
- 28 https://cropwatch.unl.edu/on-farm-research

29 The USDA National Agricultural Statistics Service 2017 Census of Agriculture reports the average age of farmers has increased from 58.3 in 2012 to 59.4 in 2017. In Nebraska, it was 55.7 in 2012 vs. 56.4 in 2017. https://www.nass.usda.gov/Publications/Highlights/2019/2017Census_Farm_Producers.pdf

30 Toensmeier, Eric, and Hans Rudolf Herren. The Carbon Farming Solution: a Global Toolkit of Perennial Crops and Regenerative Agriculture Practices for Climate Change Mitigation and Food Security. Chelsea Green Publishing, 2016.

https://media.bayer.com/baynews/baynews.nsf/id/Bayer-takes-steps-to-make-carbon-sequestration-a-farmers-newest-crop-opportunity

- 31 https://soilhealthinstitute.org/north-american-project-to-evaluate-soil-health-measurements/
- 32 https://ilsustainableag.org/programs/five-star/